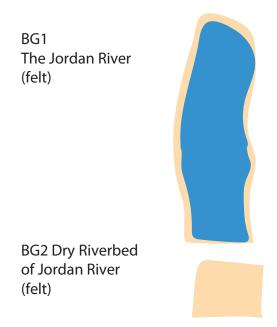
Big Question 13, Bible Truth 2 Storyboard Background Pictures Key (BG)

Put these pictures in place on your storyboard BEFORE you tell your story.



Note about felt pieces:

These are best made to size when you put the other storyboard pieces on your board, since board sizes vary.

Note about the Jordan River:

While most felt pieces are one, simple, large piece, the Jordan River is different. To create the river parting, you want to use two pieces of blue felt. Glue down the ends of the blue felt to the one-piece beach piece. Leave the middle section open so you can peel back the river. Curl the river back and tack down with the pieces of velcro that is attached to the underside of the two Sea pieces near the middle. (This velcro will help keep the middle of the river in place and then makes holding back each side easy when you open it up.

Big Question 13, Bible Truth 2 Storyboard Pictures Key (SB)

Store these pictures in numerical order in your DDD Bible Folder. Add these to your story as you tell it. Numbers correspond to placement order.

SB1 People of Israel in Kadesh Barnea

SB2 Moses and Aaron

SB3 Time to Enter the Promsied Land!

SB4 Worried about What Is in Promised Land

SB5 The LORD Who Rescued Them

SB6 12 Spies

SB7 The Negev **Mountains**

SB8 The Rich Bounty of the Canaan

SB9 Taking Fruit Back (and Seeing Giants!)

SB10 Giant People and Strong Cities

SB11 Fruit to Show

SB12 Ten Spies' Report

SB13 People of Israel Crying

SB14 People of Israel Angry

























SB16 Joshua and Caleb's **Good Report**

SB17 People of Israel Refuse to Enter Promised Land





SB20 Wandering for 40 Years



SB22 Joshua, Caleb, All the **Children Prepare to Enter Promised Land**

SB23 2 Spies Sent Out



SB25 People Trust in the LORD to Help Them Take the Land

SB26 Priests with Ark Cross Raging Jordan River

SB27 People and Priests Safely on Other Side

SB28 Joshua on Other Side

SB29 12 Stones of Remembering

SB30 Praising the LORD






























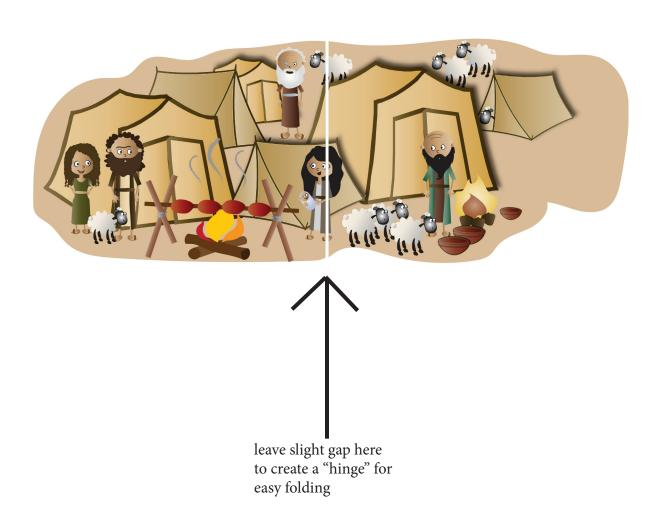





Unit 13, Bible Truth 2: he Case of the Really Bad Remember-ers

NOTE:

Some of the larger images are assembled from two or more pages. You can make these easier to fold by leaving a small gap in the lamination between the pieces. This allows you to fold the image along the gap.





SB3 Time to Enter the Promsied Land!

SB4 Worried about What Is in Promised Land

SB2 Moses and Aaron DDD Story 13.2

Carlot of the state of the stat

SB1 People of Israel in Kadesh Barnea



SB12 Ten Spies' Report

SB5 The LORD Who Rescued Them

SB28 Joshua on Other Side

SB6 12 Spies



SB27 People and Priests Safely on Other Side



SB8 The Rich Bounty of the Canaan







SB13 People of Israel Crying

SB14 People of Israel Angry SB16 Joshua and Caleb's Good Report





SB18 The Glory of the LORD

SB9 Taking Fruit Back (and Seeing Giants!)

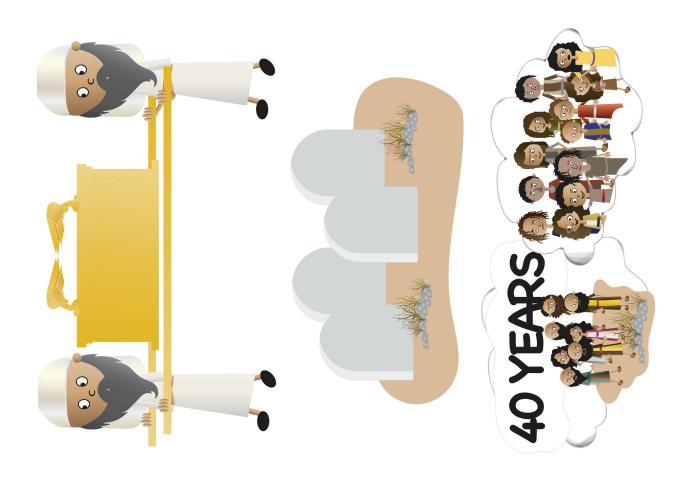
SB15 Moses and Aaron Praying





SB20 Wandering for 40 Years

SB24 2 Spies Bring Back Report





SB26 Priests with Ark Cross Raging Jordan River

SB21 Grown-ups, 10 Spies, Moses and Aaron Grow Old and Die in Wilderness

Promised Land

SB19 40 Years Wandering, Only Children Will Enter


> SB22 Joshua, Caleb, All the Children Prepare to Enter Promised Land





SB24 2 Spies Bring Back Report

SB25 People Trust in the LORD to Help Them Take the Land





SB23 2 Spies Sent Ou

SB10 Giant People and Strong Cities Pt 1 of 2 Glue Together and Laminate

> SB10 Giant People and Strong Cities Pt 2 of 2 Glue Together and Laminate