
Big Question 13, Bible Truth 1 Storyboard Background Pictures Key (BG)

Put these pictures in place on your storyboard BEFORE you tell your story.



Note about felt pieces:

These are best made to size when you put the other storyboard pieces on your board, since board sizes vary.

Note about the Red Sea:

While most felt pieces are one, simple, large piece, the Red Sea is different. To create the Sea parting, you want to use two pieces of blue felt. Glue down the ends of the blue felt to the one-piece beach piece. Leave the middle section open so you can peel back the Sea. Curl the Sea back and tack down with the pieces of velcro that is attached to the underside of the two Sea pieces near the middle. (This velcro will help keep the middle of the Sea in place and then makes holding back each side easy when you open it up.

Big Question 13, Bible Truth 1 Storyboard Pictures Key (SB)

Store these pictures in numerical order in your DDD Bible Folder. Add these to your story as you tell it. Numbers correspond to placement order.

SB1 Jacob's Family in Canaan

SB2 Sun

SB3 Dying Crops and **Animals from Drought**

SB4 The LORD--He Is Their God, They Are His People-- He Will **Sustain Them**

SB5 Joseph with **Grain in Egypt**

SB6 Jacob's Family in Goshen

SB7 Pharaoh Welcomes Jacob

SB8 Jacob Praises God for Providing for Them

SB9 Jacob's Family **Grows and Grows**

SB10 Egyptians and New Pharaoh Worry about All the Israelites



SB11 People of Israel Forced to Be Slaves

SB12 People of Israel in Trouble

SB13 Moses and Aaron

Tell Pharaoh to Let the

SB14 Plagues of Frogs

SB15 Plagues of Frogs, **Locusts and Boils**

SB16 Moses Leads the **People Out of Egypt**

After the People of Israel

SB18 People of Israel on Other Side of the Red Sea

and Rescuing Them

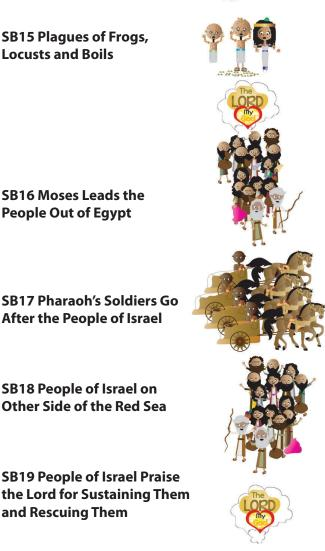
People of Israel Go

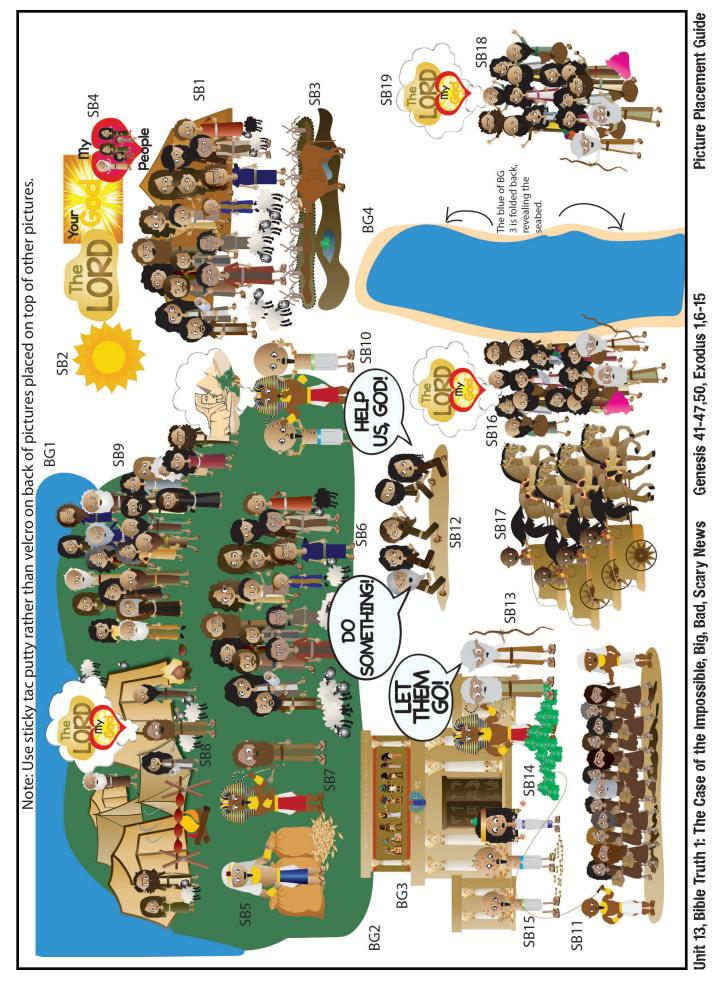






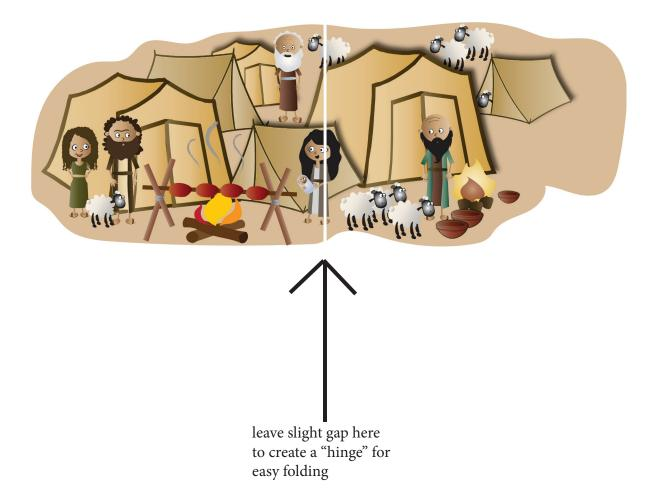







NOTE:

Some of the larger images are assembled from two or more pages. You can make these easier to fold by leaving a small gap in the lamination between the pieces. This allows you to fold the image along the gap.





BG3 Pharaoh's Palace DDD 13.1 Story Place on board before telling story



SB1 Jacob's Family in Canaan DDD 13.1 Story



SB2 Sun DDD 13.1 Story

> SB5 Joseph with Grain in Egypt DDD 13.1 Story

SB3 Dying Crops and Animals from Drought DDD 13.1 Story




SB4 The LORD--He Is Their God, They Are His People-- He Will Sustain Them DDD 13.1 Story

SB7 Pharaoh Welcomes Jacob DDD 13.1 Story

SB19 People of Israel Praise the Lord for Sustaining Them and Rescuing Them DDD 13.1 Story



SB6 Jacob's Family in Goshen DDD 13.1 Story

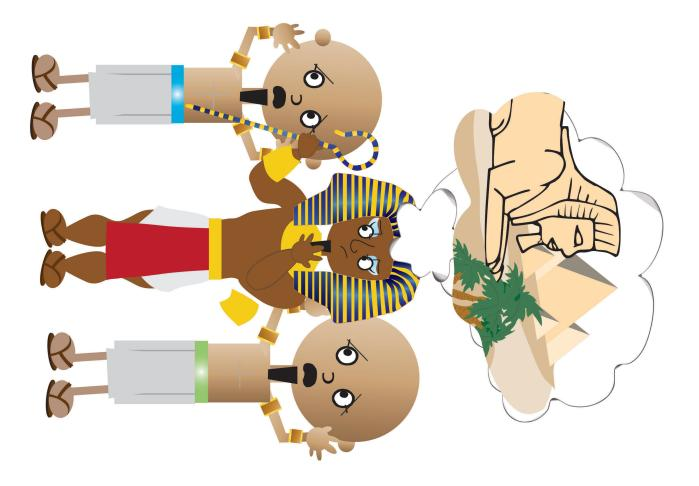


SB8 Jacob Praises God for Providing for Them DDD 13.1 Story



SB9 Jacob's Family Grows and Grows DDD 13.1 Story





SB14 Plagues of Frogs DDD 13.1 Story

SB10 Egyptians and New Pharaoh Worry about All the Israelites DDD 13.1 Story





SB11 People of Israel Forced to Be Slaves Pt 1 of 2 DDD 13.1 Story glue together, then laminate

> SB11 People of Israel Forced to Be Slaves Pt 2 of 2 DDD 13.1 Story glue together, then laminate



SB12 People of Israel in Trouble DDD 13.1 Story

SB13 Moses and Aaron Tell Pharaoh to Let the People of Israel Go DDD 13.1 Story





SB15 Frogs, Locusts and Boils on People of Egypt DDD 13.1 Story

SB18 People of Israel on Other Side of the Red Sea DDD 13.1 Story



SB16 Moses Leads the People Out of Egypt DDD 13.1 Story



SB17 Pharaoh's Soldiers Go After the People of Israel DDD 13.1 Story