Go and Tell Bible Truth Concept Craft

God Is Good, I Can Be Happy with What He Wants Card

Craft Description

The children will decorate a card to remind them that because God is good and trust-worthy, they can be happy with what He wants.

Materials

- 1. Print out the craft pages and make 1 copy of each part per child of them on white paper or cardstock.
- 2. Cut out the word "God". If you plan to use the white cardstock starburst, simply cut out those shapes, 1 per craft. If you plan to use the yellow construction paper starburst shape, then cut out only one and use it as a pattern for cutting out the shapes from the construction paper.
- 3. Cut the yarn into hair lengths.
- 4. Set out markers/crayons and glue.

Introducing the Craft:

"Our Big Question is: "How Should God's People Live Each Day? They Should Live Like Jesus...by trusting God and being happy with what He wants!" That's something very good to know. But many people don't know that. So, do you know what God wants us to do? He wants us to go and tell others this very important news. So today we are going to make something we can show and tell them, too. Here's what it looks like... (Hold up example of craft).

Directions

- 1. Show children your finished craft, reading the words to them.
- 2. Have the children decorate the starburst shape with glitter glue. Stick the word "God" on top of the glue in the middle. SET ASIDE! DO NOT GLUE TO CARD YET!
- 3. Have the children create a smiley face with the circle on the inside portion of the card. They can use the jiggly eyes and yarn for eyes and hair. The rest can be colored in with crayons, etc.
- 4. Glue the starburst in place on the front cover when the child is finished.
- 5. Make sure to write each child's name on their craft.
- 6. If you have time, you can practice saying the words on the card.

Discussion


This is an especially good time to re-read the key concepts and discuss them. See Deep Down Discussion Sheet for possible questions to talk about.

Craft Wrap Up:

"At the end of our time together today, you get to take home your Go and Tell crafts. And what are you going to do with them? Show and tell someone the important news you've learned today: "How Should God's People Live Each Day? They Should Live Like Jesus...by trusting God and being happy with what He wants!"

Appendix C: Crafts and Take Home Sheets, Unit 12, Bible Truth 4: Extra Crafts


How Should God's People Live Each Day? They Should Live Llke Jesus.... by trusting God and being happy with what He wants!





12 GOOD



with what He wants!







being happy with what God wanted, even when they were being thrown into a fiery furnace! Wow! But you know, God didn't just want those

young men to trust Him and be happy with what He wants. He wants us to, also! The best, first step to trust God like this is to turn away from our

sins and trust in Jesus as our Savior. That's how we can become God's people! Ask Him to help you! He loves to do this!

We learned in our story about three young men who did this: Shadrach, Meshach, and Abednego. They kept on trusting God and they kept on

479

The Case of the Faith that Faced Fire Jigsaw Puzzle Page Daniel 1-3

Make copies of picture and cut out into an appropriate number of pieces for your children. Or, you can print out color versions of this puzzle by downloading it from praisefactory.org.

"Our Big Question is: "How Should God's People Live Each Day? They Should Live Like Jesus...by trusting God and being happy with what He wants!" We learned in our story about three young men who did this: Shadrach, Meshach, and Abednego. They kept on trusting God and they kept on being happy with what God wanted, even when they were being thrown into a fiery furnace! Wow! But you know, God didn't just want those young men to trust Him and be happy with what He wants. He wants us to, also! The best, first step to trust God like this is to turn away from our sins and trust in Jesus as our Savior. That's how we can become God's people! Ask Him to help you! He loves to do this!

