

About Hide 'n' Seek Kids Visual Aids

How Are They Used?

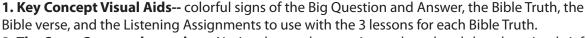


The Hide 'n' Seek Kids Visual Aids book is a companion resource to be used alongside the Hide 'n' Seek Kids Core Curriculum book for each unit. These colorful pictures are used in presenting the key concepts; telling the Bible stories; and, in playing the Bible Story Review games.

What Do They Include?









2. The Story Scenes, themselves. Notice that each scene is numbered and that there is a brief summary of the story that corresponds to the picture. You can actually just tell the story in a simple way by using only the text at the bottom of each Story Scene.



- 3. Directions for making the Hide 'n' Seek Kids "Bible" Folder and the back/front images to paste in place when making it. (Larger back/front images are found online with the curriculum.)
- 4. Directions for how to make a homemade flannelgraph storyboard and sturdy Story Scene pictures are found in the back of this book.

Ready, Set, Rip It Out!



This book is meant to be ripped up and made into your visual aids. The key concept signs can be cut out and laminated or slipped into sheet protectors. The Story Scenes can be put in sheet protectors or laminated, too.

Store It!



Hide 'n' Seek Kids is a curriculum that can be used over and over. Store your visual aids and storyboard pictures after using them and they will serve you for many years. We store ours in manilla envelopes and then put them (along with all the rest of the curriculum) in magazine files, labelled by Bible Truth. If you have multiple classes using the curriculum, store each set of resources in separate manilla envelopes. This will make prep much simpler, second time around.

Replacement Story Scene Pictures



You can always purchase this book again or simply go online and print out any scenes that go missing.

Other Options



You can also choose to tell the story in a more traditional flannelgraph way by using your own flannelgraph figures or by purchasing/free downloading the Storyboard Pictures (large and small format size avaiable). This is more complex and requires more preparation, but some love it. And, it does allow for kids to interact more by helping to place pictures up on the board as you tell the story.

Unit 12 Overview of Key Concepts

Unit 12: God's People Live for Him

Unit Big Question (and Answer): "How Should God's People Live? They Should Live Like Jesus!

Meaning:

We become God's people when we turn away from our sins and trust in Jesus as our Savior. When we do, God forgives our sins and we begin a whole new way of life. God's people no longer live life just to please themselves. They want to honor God with their whole lives, like Jesus did. They seek to love God most of all and love all people, too.

Unit 12 Bible Verse: Ephesians 5:1-2

"Be imitators of God, therefore, as dearly loved children and live a life of love, just as Christ loved us and gave himself up for us."

Meaning:

When you imitate someone, you try to act like them. God's people honor God by imitating His good ways. There's no one better for us to imitate than Jesus Christ, God's Son. He loved God and loved others in everything He did. His perfect life shows us how God wants us to live. God's people know they are God's dearly loved children. How they want to live like Jesus did!

Unit 12 ACTS Prayer

- **A** God, we praise You for giving us Jesus, so we can know how You want us to live.
- C God, many time we don't love You or others as You want us to. Please forgive us. We need a Savior!
- **T** Thank You, God for promising to help us live like Jesus, by Your Holy Spirit.
- Please work in our hearts. Help us to turn away from our sins and trust in Jesus as our Savior. Help us to live like Jesus did, loving others and loving You most of all. In Jesus' name we pray, Amen.

Unit 12 Story

The Case of the Runaway Who Ran Back

Philemon

Songs Used in Unit 12 *listen to or download songs for free at https://praisefactory.org: Hide n Seek Kids Music page*

Big Q & A 12 Song

Big Question 12 Song: How Should God's People Live Each Day? Unit 12 Bible Verse Song: Live a Life of Love Ephesians 5:2, NIV 1984

Unit 12 Hymn: Trust and Obey, v.1

Unit 12 Praise Song: I Have Decided to Follow Jesus

Hide 'n' Seek Kids NIV Songs 12 Track Numbers

This is a listing of all songs mentioned in the unit curriculum. You may or may not choose to use all of the songs. They are listed in easy-reference order—NOT in the order used in the curriculum. You may choose to simply burn a CD/load them onto an mp3 device in this order. Or, you may want to do what we do: choose the songs we want to use and create a play list of them in that order. Then, we burn a CD/upload the play list onto an mp3 device. A teacher only has to click forward to the next song, instead of hunting for the right track. The track number have been included as part of the title of each song, so teachers will still have a reference to the track number listed in the curriculum (same as those listed below), even if you change the order on your customized play list.

SONGS USED EVERY UNIT OF THE CURRICULUM

- 1 The Classroom Song v.1
- 2 The Classroom Song v.2
- 3 The Classroom Song v.3
- 4 The Classroom Song v.4
- 5 Hide 'n' Seek Kids Theme Song
- 6 The Classroom Rules Song
- 7 Let's Pray Song
- 8 The Big Question Box Song
- 9 The Bible Chant Song
- 10 ACTS Prayer Song (Short Version)
- 11 ACTS Prayer Song (Full Version)

Why the Extra Songs?

Hide 'n' Seek Kids is a curriculum used by children of different ages. Sometimes one of the other songs is a better fit for your kids. Or, you may simply want to teach them more songs on the same Bible Truth. Use as many or as few as you want.

UNIT 12: GOD'S PEOPLE LIVE FOR HIM

- 12 Big Q & A 12 Song
- 13 Big Question 12 Song: How Should God's People Live Each Day?
- 14 Unit 12 Bible Verse Song: Live a Life of Love Ephesians 5:2, NIV 1984
- 15 Unit 12 Hymn: Trust and Obey, v.1
- 16 Unit 12 Praise Song: I Have Decided to Follow Jesus

listen to or download songs for free at https://praisefactory.org: Hide n Seek Kids Music page

Big Question 12 Bible Story

use with all FIVE lessons

Place story in HSK Bible



of BOB

p.l

The Case of the Runaway Who Ran Back

The Book of Philemon

Story-telling Tips

Ahead of time:

- 1. Read the Bible verses and story. Pray!
- 2. Choose story action cues and/or prepare Story Scenes, if using. (Included in the Visual Aids books)
- 3. Practice telling story with the Story Scenes, timing your presentation. Shorten, if necessary.

During your presentation:

- 1. Maintain as much eye contact as possible as you tell the story.
- 2. Put up Story Scenes/add story action cues as you tell the story. Allow the children to help you put them on the board, if desired.
- 3. Include the children in your story with a few questions about what they think will happen or words/concepts that might be new to them.
- 4. Watch the kids for signs that their attention span has been reached. Shorten, if necessary.

INTRODUCTION/ LISTENING ASSIGNMENTS

"Our story is called: The Case of the Runaway Who Ran Back. Here is your listening assignment... "

Read from Detective Dan's Listening Assignment signs, but questions are summarized below:

Detective Dan's Lesson #1 Listening Assignment:

As you listen to the story, see if you can figure out:

- 1. Who ran away?
- 2. Why did he run back?

Detective Dan's Lesson #2 Listening Assignment:

Our Bible verse is Ephesians 5:1,2: "Be imitators of God, therefore, as dearly loved children and live a life of love, just as Christ loved us and gave himself up for us."

As you listen to the story, see if you can figure out:

- 1. What did Onesimus know he needed to do to live a life of love toward Philemon?
- 2. How could Philemon live a life of love to Onesimus when Onesimus asked him for forgiveness?

Detective Dan's Lesson #3 Listening Assignment:

I found four clues, but one of them is NOT in the story.

They are: a hiding man; a house; a letter (scroll); a house; and, a monkey.

Hold up each of the four pictures for the children to see as you identify them. Better yet, put them up on your flannelgraph board, off to one side.

I need to know:

- 1. Which picture does not belong in the story?
- 2. How are the other three pictures important in the story?

Detective Dan's Lesson #4 Listening Assignment:

As you listen to the story, see if you can figure out:

- 1. Who asked Jesus to be his Savior?
- 2. What did they ask God to help them do, after they trusted in Jesus as their Savior?

Detective Dan's Lesson #5 Listening Assignment:

As you listen to the story, see if you can figure out:

- 1. Who heard the good news of Jesus and believed?
- 2. How did they change after they believed?

Read the questions, THEN SAY,

"Ok, Hide 'n' Seekers! Put on your best listening ears and see if you can hear the answers to Detective Dan's questions. When I finish telling the story, we will see if we can answer all the questions."

"The Case of the Runaway Who Ran Back" The Book of Philemon

Story with lines separating paragraphs (text in bold, optional interaction cues in italics)

Philemon was a rich man who lived in the city of Colossae. He had a family and a big house with lots of land, and animals, and people who worked for him.

Philemon was a very rich man in another way, too. He had been given a very special gift from God-- the one gift that makes a person richest of all. Can you guess what gift Philemon had been given?

Can you guess? We learned about it in our last story?

God had given Philemon the gift of eternal life through Jesus!

Philemon had travelled to a faraway city. And who happened to be there in that city at the same time? It was Paul! And I bet you can guess what Paul was doing there. He was sharing the gospel--the good news of Jesus-- with all who would listen. Philemon stopped and listened with the others. This is gospel Paul told them:

"We are all sinners who disobey God. But God chose to send His Son, Jesus, to bring us to back to Him!" Paul explained. "Jesus suffered and died on the cross. He paid for all the sins of God's people with His own, perfect life, so they could be forgiven by God. On the third day, Jesus rose up from the dead. He had beaten sin and death for God's people!" Paul told them. "Come, be one of God's people! Turn away from your sins! Trust in Jesus as your Savior and live for Him!" he invited them. "God wants to give you the wonderful gift of eternal life with Him."

The Holy Spirit worked in Philemon's heart as he listened. He turned away from his sins and trusted in Jesus as his Savior. God forgave his sins and Philemon became one of God's dearly loved people!

Philemon was so happy and so was Paul! "Thank you so much for telling me about Jesus!" Philemon told Paul. "I may be a rich man, but the gift of eternal life through Jesus is better than any riches!" Philemon now knew. He was so grateful to Paul.

But that was just the beginning. The Holy Spirit kept working inside of Philemon's heart. He helped him love God and live for Him more and more. So, when Philemon went home, he did things differently.

What are some things God might want Philemon to do, as one of His people?

Philemon prayed to God and asked for His help to live each day for Him, and God did! Philemon told others the gospel--the good news of Jesus. They turned from their sins and trusted in Jesus as their Savior, too. Soon, a little church of people gathered at Philemon's big house each week to worship God and help each other live for Him. How happy Philemon was!

Yes, Philemon was very happy, but there was someone else at Philemon's house who was NOT happy at all! His name was Onesimus.

Onesimus was a worker at Philemon's house. Day after day, Onesiums worked. And day after day, Onesimus was unhappy. Onesimus became so unhappy that he decided to run away to a faraway city and never come back!

So...when no one was looking...sneak, sneak, sneak, went Onesimus away from Philemon's house. Onesimus ran and hid. Then he ran some more. Onesimus knew it was wrong to run away, but he did it anyway.

Run, run, run, Onesimus! Hide, hide, hide, Onesimus!

Can you crouch down and pretend like you are hiding like Onesimus did?

p.3

Story with lines separating paragraphs (text in bold, optional interaction cues in italics

Philemon looked all over for Onesimus. Philemon was sad. Philemon was MAD! Onesimus was his worker! It was very, very bad that he ran away! If Philemon ever finds Onesimus, he will be in BIG trouble!

Philemon looked and looked, but he never found Onesimus. Onesimus had run away far, far away--all the way to the big city of Rome. There, among all those big buildings and all of those crowds of people, Onesimus hoped he could hide and never be seen by Philemon!

Onesimus was right. Philemon never saw him in that big city, but someone else DID see him. Someone who knew Philemon, and had shared with him the good news of Jesus. Can you guess who it was?

It was Paul! What would Paul do with Onesimus? Would he capture Onesimus and send him back to Philemon? Would he get Onesimus in trouble? Let's see...

Is Paul going to get Onesimus in trouble? What do you think?

Paul talked with Onesimus. He shared with him the gospel--the good news of Jesus. And as Paul talked, the Holy Spirit worked in Onesimus' heart, and he believed! Onesimus turned away from disobeying God and trusted in Jesus as His Savior. God forgave Onesimus, and gave him the gift of eternal life. Onesimus had become one of God's people. He and Paul were so happy!

Let's cheer "yay"! Onesimus is one of God's people now!

But that was just the beginning. The Holy Spirit kept on working inside of Onesimus, helping him love God and live for Him more and more. God used Paul to help Onesimus, too.

"God's people turn to God when they are in trouble. They don't run away," Paul told Onesimus. "They ask Him to help them do the right thing. You must go back and make things right with Philemon. This is what pleases God," Paul urged him.

"I will help you, too," Paul told Onesimus. "I will write a letter to Philemon. Philemon may be a very rich man; and, you may be his worker, but most of all, you both love God and want to live for Him. That means loving and forgiving each other, too," Paul told him.

Onesimus listened to Paul and he knew what he had to do. He was one of God's people now. He had run away from Philemon. Now he had to run back. He needed to say sorry to Philemon. He needed to make things right with him. This was going to be very, very hard.

What WOULD Philemon do to Onesimus when he went back? Would Philemon punish him? Would he forgive him? Onesimus didn't know and I wouldn't be at all surprised if he was very scared. Wouldn't you be?

Can you make a scared face? That's how Onesimus felt about going back to Philemon!

But as scared as Onesimus might have been to go back. And as much as he did not want to face Philemon, Onesimus wanted something even more. He wanted to do whatever God wanted him to do.

He was one of God's people now. He loved God and he wanted to live like Jesus would. Jesus trusted God and so would he! Yes, he would!

So Onesimus said goodbye to Paul and went run, run, running back home to Philemon with Paul's letter in his hand. He trusted God to help him and Philemon with whatever happened next. And God did!

Let's cheer really loud! Yay! God helped Onesimus and Philemon!

Cracking the Case: (story wrap-up for Listening Assignments)

It's time to see how we did with our Listening Assignment.

Detective Dan's Lesson #1 Listening Assignment:

- **1. Who ran away?** Onesimus ran away from working for Philemon.
- **2. Why did he run back?** When Onesimus believed in Jesus, his life changed. Now he lived for Jesus. That even meant going back to Philemon and asking his forgiveness for running away.

For You and Me:

Believing in Jesus means we should live for Jesus, too. God tells us in His Word, the Bible, how He wants us to live. Sometimes it means doing things we don't like to do, but we know are right, just like Onesimus did when he went back to Philemon. God will help us to live for Him, just like He helped Onesimus. Ask Him! He loves to answer prayers like this.

Detective Dan's Lesson #2 Listening Assignment:

Our Bible verse is **Ephesians 5:1,2:** "Be imitators of God, therefore, as dearly loved children and live a life of love, just as Christ loved us and gave himself up for us."

- 1. What did Onesimus know he needed to do to live a life of love toward Philemon? He needed to go back home and ask for Philemon's forgiveness for running away.
- 2. How could Philemon live a life of love to Onesimus when Onesimus asked him for forgiveness? He should forgive him.

For You and Me:

If we turn away from our sins and trust in Jesus as our Savior, we become God's people. That's just the beginning. God wants His people to live a life of love, just as Jesus Christ has loved them. Sometimes this is very hard, like it was for Onesimus and Philemon; but, God always promises to help His people live for Him. Thank you, God!

Detective Dan's Lesson #3 Listening Assignment:

I found four clues, but one of them is NOT in the story. They are: a hiding man; a house; a letter (scroll); a house; and, a monkey.

- **1. Which picture does not belong in the story?** The monkey does not.
- 2. How are the other three pictures important in the story? Onesimus hid as he ran away from Philemon's house. When Onesimus changed and began to live for God, he knew he must go home and ask for Philemon to forgive him. Paul sent a letter urging Philemon to forgive Onesimus.

For You and Me:

Believing in Jesus means we should live for Jesus, too. God tells us in His Word, the Bible, how He wants us to live. Sometimes it means doing things we don't like to do, but we know are right, just like Onesimus did when he went back to Philemon. God will help us to live for Him, just like He helped Onesimus. Ask Him! He loves to answer prayers like this.

Detective Dan's Lesson #4 Listening Assignment:

- **1. Who trusted in Jesus as his Savior?** Philemon and Onesimus.
- 2. What did they ask God to help them do, after they trusted in Jesus as their Savior? They asked God to help them live for Him.

For You and Me:

We can turn away from our sins and trust in Jesus as our Savior, too. We can ask God to help us to live for Him. God loves to answer these prayers!

Detective Dan's Lesson #5 Listening Assignment:

- **1. Who heard the good news of Jesus and believed?** Philemon and Onesimus.
- **2.** How did they change after they believed? Philemon started telling everyone about Jesus and gathered people at his house to worship God. Onesimus went back home and asked Philemon for forgiveness.

For You and Me:

If we turn away from our sins and trust in Jesus as our Savior, God will help us change, too. He will help us to love Him and live for Him, and love others more and more, too.

The Gospel (story wrap-up if NOT using Listening Assignments)

Our Bible Truth is: How Should God's People Live? They Should Live Like Jesus!

But I'm sad to say that none of us really live like Jesus. We ALL disobey God. Just like Onesimus in our story, we need a Savior!

Who is that Savior? It's Jesus!

To everyone--even you and me--who says sorry to God and asks Jesus to be their Savior, God promises to forgive them and save them, just like He did Onesimus!

If we do, what a wonderful beginning that will be! We will get to know Him in our hearts now. Then one day, we will go to live happily with God forever.

And every day in between, God's Holy Spirit will be at work in us, helping us to live like Jesus! Close in prayer.

Closing Unit 12 ACTS Prayer

A=Adoration C=Confession T=Thanksgiving S=Supplication

- **A** God, we praise You for giving us Jesus, so we can know how You want us to live.
- **C** God, many time we don't love You or others as You want us to. Please forgive us. We need a Savior!
- **T** Thank You, God for promising to help us live like Jesus, by Your Holy Spirit.
- **5** Please work in our hearts. Help us to turn away from our sins and trust in Jesus as our Savior. Help us to live like Jesus did, loving others and loving You most of all.

In Jesus' name we pray. Amen.

Return to page 7 of the Lesson Plan for the script of the rest of this lesson.

take out Question Briefcase of BQB HSK 12 Big Question and Answer Sign VISUAL How should God's people live? 0 0 They should live like Jesus! **ANSWER**:

The Big Question

say: Hold up the Big Question sign for all the children to see, and

Number 12: The Big Question we are investigating today is Big Question

How Should God's People Live? and the Answer is:

They Should Live Like Jesus!

Meaning:

and trust in Jesus as our Savior. When we do, God forgives our sins and we begin a whole new way of life. God's people We become God's people when we turn away from our sins love God most of all and love all people, too honor God with their whole lives, like Jesus did. They seek to no longer live life just to please themselves. They want to

Let's sing our Big Question Song:"

Big Q & A I2 Song HSK NIV Songs 12, track 12

(adapted version of "Pop, Goes the Weasel")

How should God's people live each day? They should live like Jesus! They should live like Jesus!



Unit I2 Bible Verse

"Who would like to get our Bible verse out of the Big Question Briefcase for me?"

Choose a child to open the briefcase, take out the "Bible" with the Bible Verse in it and hand it to you. Remove the Bible Verse Picture from the "Bible" (held in place by velcro) and hold it up for all the children to see, then say:

Ephesians 5:1,2

"Be imitators of God, therefore, as dearly loved children and live a life of love, just as Christ loved us and gave himself up for us."

Meaning:

When you imitate someone, you try to act like them. God's people honor God by imitating His good ways. There's no one better for us to imitate than Jesus Christ, God's Son. He loved God and loved others in everything He did. His perfect life shows us how God wants us to live. God's people know they are God's dearly loved children. How they want to live like Jesus did!


"We've said our Bible verse, now let's sing it!"

Live a Life of Love: Ephesians 5:2

HSK NIV Songs 12, track 14

Live a life of love just as Christ loved you. Live a life of love just as Christ loved you. Live a life of love, Just as Christ loved you. Ephesians Five, Two. O-le!

"Now it's time to do a bit more deep down investigating. Let's read Detective Dan wants us to help him figure out. Would someone like to get it out for me?"



Detective Dan's Listening Assignment #I



Hi, Hide 'n' Seek Kids!

I'm working on a brand-new case called:

"The Case of the Runaway Who Ran Back."

need to find out:

I. Who ran away?

2. Why did he run back?

you might just hear the answers! Can you help me? Listen carefully to the story and

Detective Dan Thanks!

> story, we will see if we can answer all of his questions." can hear the answers to Detective Dan's questions. When I finish telling the Then say, "Ok, Hide 'n' Seekers! Put on your best listening ears and see if you

them. Present the gospel and close in prayer. At the end of the story, repeat the questions and lead the children in answering Read the Bible Truth story, putting up the storyboard pictures as you tell it.

of the story text.* *Answers to assignment questions, the gospel and ACTS prayer are also included at the end


Answers:

It's time to see how we did with our Listening Assignment.

- 1. Who ran away? Onesimus ran away from working for Philemon **Detective Dan's Lesson #1 Listening Assignment:**
- his forgiveness for running away. Now he lived for Jesus. That even meant going back to Philemon and asking 2. Why did he run back? When Onesimus believed in Jesus, his life changed.

For You and Me:

Onesimus. Ask Him! He loves to answer prayers like this. went back to Philemon. God will help us to live for Him, just like He helped Word, the Bible, how He wants us to live. Sometimes it means doing things Believing in Jesus means we should live for Jesus, too. God tells us in His we don't like to do, but we know are right, just like Onesimus did when he



Detective Dan's Listening Assignment #2

Hi, Hide 'n' Seek Kids!

I'm still working on the case called:

"The Case of the Runaway Who Ran Back."



Our Bible verse is Ephesians 5:1,2:

"Be imitators of God, therefore, as dearly loved children and live a life of love, just as Christ loved us."

need to find out:

I. What did Onesimus know he needed to do to live a life of love toward Philemon?

BA

2. How should Philemon live a life of love to Onesimus when he asks for forgiveness?

Can you help me? Listen carefully to the story and you might just hear the answers!

Thanks for your help!

Detective Dan

Then say. "Ok, Hide 'n' Seekers! Put on your best listening ears and see if you can hear the answers to Detective Dan's questions. When I finish telling the story, we will see if we can answer all of his questions."

Read the Bible Truth story, putting up the storyboard pictures as you tell it. At the end of the story, repeat the questions and lead the children in answering them. Present the gospel and close in prayer.

Answers to assignment questions, the gospel and ACTS prayer are also included at the end of the story text. $\,$

Answers:

Our Bible verse is Ephesians 5:1,2: "Be imitators of God, as beloved children. And walk in love, as Christ loved us and gave himself up for us."

- 1. What did Onesimus know he needed to do to live a life of love toward Philemon? He needed to go back home and ask for Philemon's forgiveness for running away.
- 2. How could Philemon live a life of love to Onesimus when Onesimus asked him for forgiveness? He should forgive him.

For You and Me:

If we turn away from our sins and trust in Jesus as our Savior, we become God's people. That's just the beginning. God wants His people to live a life of love, just as Jesus Christ has loved them. Sometimes this is very hard, like it was for Onesimus and Philemon; but, God always promises to help His people live for Him. Thank you, God!



Listening Assignment #3 7 Detective Dan's

Hi, Hide 'n' Seek Kids!

I'm still working on the case called:

They are: a hiding man; a house; a letter (scroll); and, "The Case of the Runaway Who Ran Back." I found four clues, but one of them is NOT in the story.

off to one side. identify them. Better yet, put them up on your flannelgraph board, Hold up each of the four pictures for the children to see as you a monkey.

need to know

- BA I. Which picture does not belong in the story?
- story? 2. How are the other three pictures important in the

you might just hear the answers! Can you help me? Listen carefully to the story and

Detective Dan Thanks!

> story, we will see if we can answer all of his questions." can hear the answers to Detective Dan's questions. When I finish telling the Then say, "Ok, Hide 'n' Seekers! Put on your best listening ears and see if you

them. Present the gospel and close in prayer. At the end of the story, repeat the questions and lead the children in answering Read the Bible Truth story, putting up the storyboard pictures as you tell it.

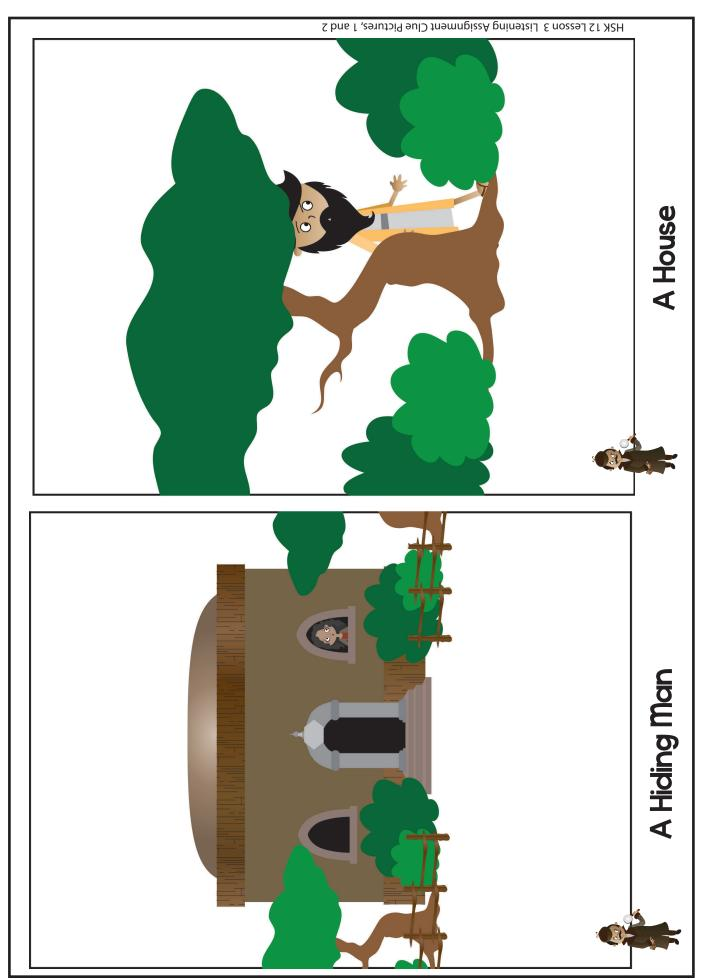
of the story text *Answers to assignment questions, the gospel and ACTS prayer are also included at the end

Answers:

- 1. Which picture does not belong in the story? The monkey does not.
- him. Paul sent a letter urging Philemon to forgive Onesimus. as he ran away from Philemon's house. When Onesimus changed and began 2. How are the other three pictures important in the story? Onesimus hid to live for God, he knew he must go home and ask for Philemon to forgive

For You and Me:

went back to Philemon. God will help us to live for Him, just like He helped Onesimus. Ask Him! He loves to answer prayers like this. we don't like to do, but we know are right, just like Onesimus did when he Believing in Jesus means we should live for Jesus, too. God tells us in His Word, the Bible, how He wants us to live. Sometimes it means doing things





HSK 12 Lesson 3 Listening Assignment Clue Picture1 for kids



Place take out

WISUAL AID #5B


Of BQB

HSK Bible Folder



HSK 12 Lesson 3 Listening Assignment Clue Picture 4 for kids HSK Bible of BQB HSK Bible Folder

VISUAL Place take out
AID verse in HSK Tage
#5C HSK Tage
#5C HSK



Detective Dan's Listening Assignment #4

Hi, Hide 'n' Seek Kids!

I'm still working on the case called:

"The Case of the Runaway Who Ran Back."



l. Who asked Jesus to be his Savior? AND

2. What did they ask God to help them do, after they trusted in Jesus as their Savior?

Can you help me? Listen carefully to the story and you might just hear the answers!

Thanks!
Detective Dan

Then say. "Ok, Hide 'n' Seekers! Put on your best listening ears and see if you can hear the answers to Detective Dan's questions. When I finish telling the story, we will see if we can answer all of his questions."

Read the Bible Truth story, putting up the storyboard pictures as you tell it. At the end of the story, repeat the questions and lead the children in answering them. Present the gospel and close in prayer.


Answers to assignment questions, the gospel and ACTS prayer are also included at the end of the story text.

Answers:

- 1. Who asked Jesus to be his Savior? Both Philemon and Onesimus
- 2. What did they ask God to help them do, after they trusted in Jesus as their Savior? They asked God to help them live for Him.

For You and Me:

We can turn away from our sins and trust in Jesus as our Savior, too. We can ask God to help us to live for Him. God loves to answer these prayers!



Detective Dan's Listening Assignment #5

Hi, Hide 'n' Seek Kids!

I'm still working on the case called:

"The Case of the Runaway Who Ran Back."



I. Who heard the good news of Jesus and believed?

2. How did they change after they believed?

Can you help me? Listen carefully to the story and you might just hear the answers!

Thanks!
Detective Dan

Then say. "Ok, Hide 'n' Seekers! Put on your best listening ears and see if you can hear the answers to Detective Dan's questions. When I finish telling the story, we will see if we can answer all of his questions."

Read the Bible Truth story, putting up the storyboard pictures as you tell it. At the end of the story, repeat the questions and lead the children in answering them. Present the gospel and close in prayer.

Answers to assignment questions, the gospel and ACTS prayer are also included at the end of the story text.

nswers:

- 1. Who heard the good news of Jesus and believed? Philemon and Onesimus.
- 2. How did they change after they believed? Philemon started telling everyone about Jesus and gathered people at his house to worship God. Onesimus went back home and asked Philemon for forgiveness.

For You and Me:

If we turn away from our sins and trust in Jesus as our Savior, God will help us change, too. He will help us to love Him and live for Him, and love others more and more, too.