Go and Tell Bible Truth Concept Craft

Jesus Taught About God and Did Amazing Things

Craft Description

The children will decorate a card that reminds them that He taught about God and did amazing things, like heal Peter's mother-in-law.

Materials

White paper or cardstock Markers or crayons Prong paper fasteners (aka paper brads) (one per craft) Glitter glue/glitter Glue

Preparations

- 1. Print out the craft pages. The second two pages print out as a two-sided card on the cardstock.
- 2. Cut out the pictures of Peter's mother-in-law.
- 3. Fold paper along the long side.
- 4. Set out markers/crayons, glitter and glue.

Introducing the Craft:

"Our Big Question is: "What Did Jesus Come to Do?" We've learned that "Jesus Came to Bring Us to God... He Taught about God and Did Amazing Things." That's what our pictures are about today! That's something very good to know, but many people don't know that. So do you know what God wants us to do? He wants us to go and tell others this very important news. So today we are going to make something we can go and tell them, too. Here's what it looks like..." (Hold up example of craft)

Directions

1. Show children your finished craft, reading the words to them.

2. Have the children color in the word "God" on the front of the card and the picture of Jesus and the mat on the inside. Also color in their picture of Peter's mother-in-law. As they color in, ask them/remind them of what Jesus did for her in the story they heard. Also color in the mat on the card.

3. Teacher attaches Peter's mother in law to the mat by poking the paper fastener through the hole in her and in the mat, then opening up the prongs of the fasteners so that she is fairly tightly attached, yet can still swivel to "healed" position.

4. Fold the card across the middle. Add glitter to the shape around the word "God." Let dry.

5. Make sure to write each child's name on their craft.


6. If you have time, you can practice saying the words on the card and opening it up and showing the answer.


Discussion

This is an especially good time to re-read the key concepts and discuss them. See the Deep Down Discussion Sheet for possible questions to talk about.

Craft Wrap-Up:

At the end of our time together today, you get to take home your Go and Tell crafts. And what are you going to do with them? Show and tell someone the important news you've learned today. Hold up thecard and read words as you open it up.






Jesus Came to Bring Vs to God... He taught about


"Jesus went... preaching the good every disease and sickness among the people."

and did



things!





Appendix C: Crafts and Take Home Sheets, Unit 9, Bible Truth 3: Extra Crafts

The Case of the Eyewitness Jigsaw Puzzle Page Luke 4:31ff; 5; 9:28-36;11:23-24; John 2; 6:16-21;11 Make copies of picture and cut out into an appropriate number of pieces for your children. Or, you can print out color versions of this puzzle by downloading it from praisefactory.org.

What Did Jesus Come to Do? Jesus Came to Bring Us to God... Jesus taught amazing things and did amazing things, all by God's power. Why? Because He wanted people to put their trust in Him as their Savior. And that's exactly what Jesus wants us to do, as we hear about Him today. He wants us to turn away from our sins and trust in Him as our Savior. If we do, we will become God's dearly-loved people. We will get to know God now in our hearts. And one day, get to go live with Him forever.

