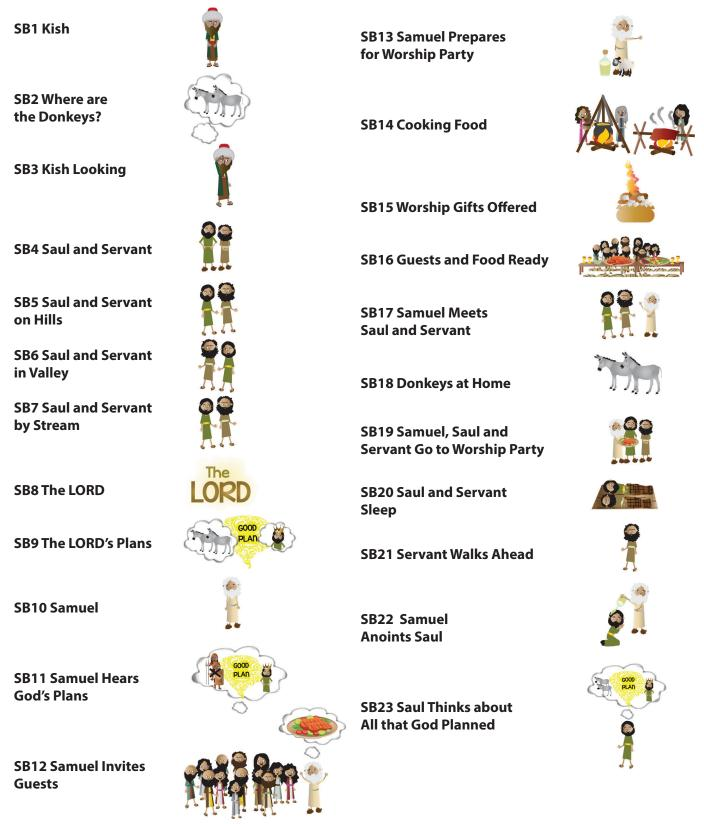
Big Question 4, Bible Truth 5 Storyboard Background Pictures Key (BG)

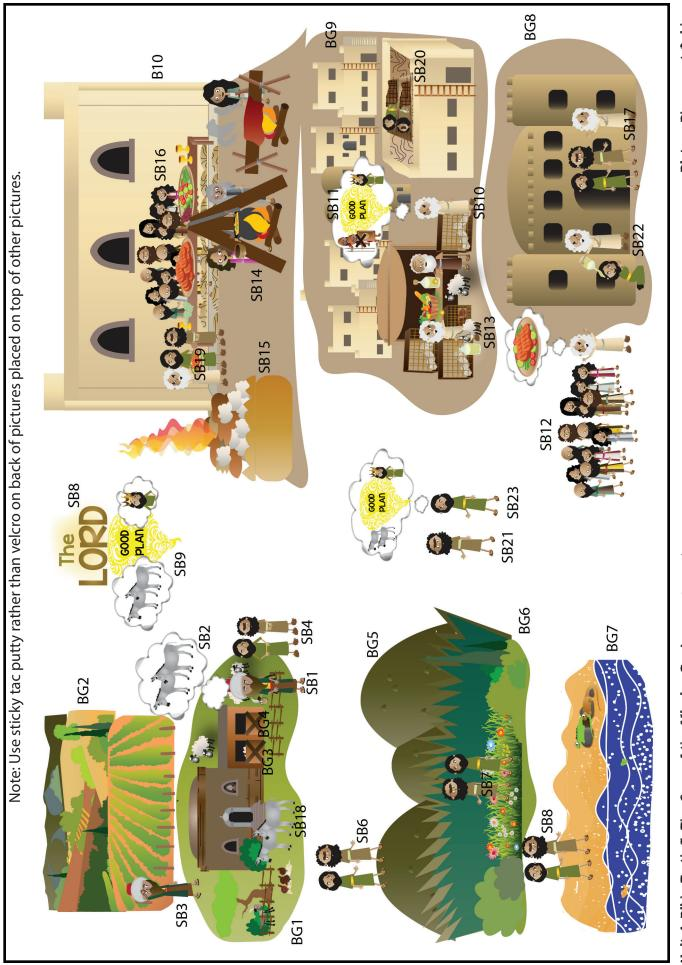
Put these pictures in place on your storyboard BEFORE you tell your story.



Big Question 4, Bible Truth 5 Storyboard Pictures Key (SB)

Store these pictures in numerical order in your DDD Bible Folder. Add these to your story as you tell it. Numbers correspond to placement order.



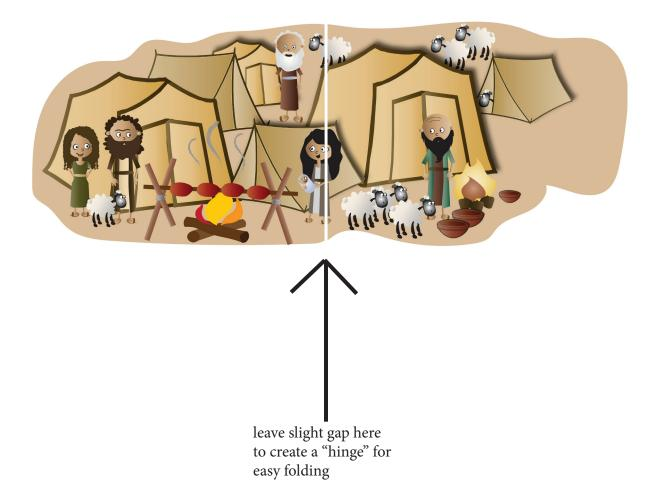


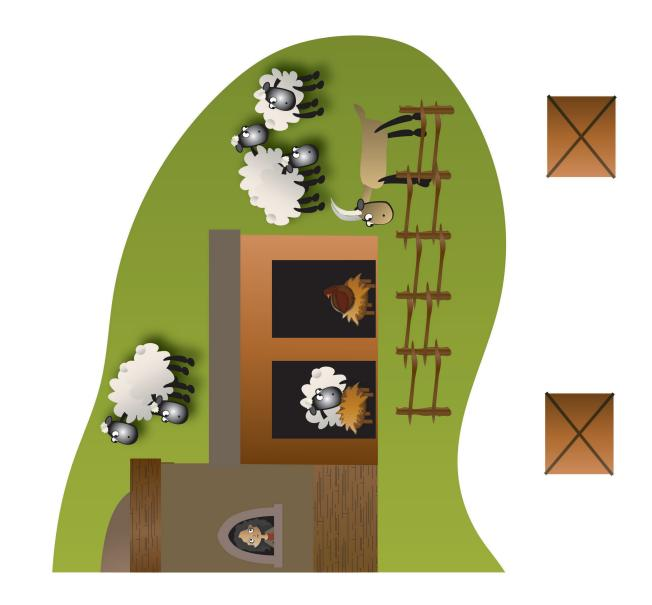
Picture Placement Guide

Unit 4, Bible Truth 5: The Case of the Missing Donkeys 1 Samuel 9

NOTE:

Some of the larger images are assembled from two or more pages. You can make these easier to fold by leaving a small gap in the lamination between the pieces. This allows you to fold the image along the gap.







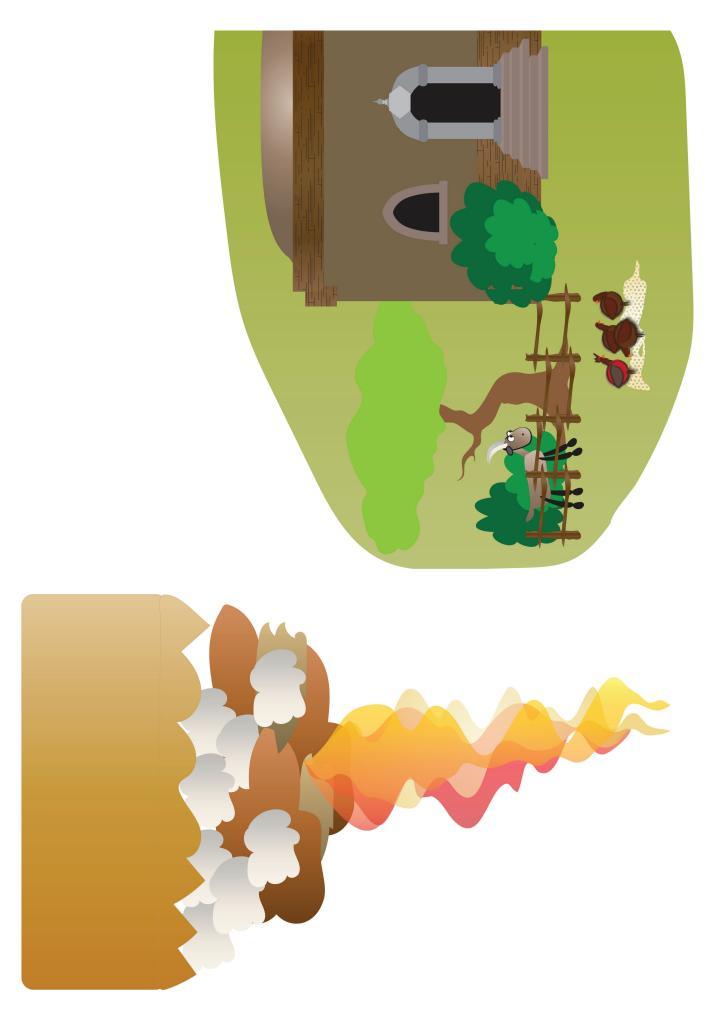
BG4 Stable Door 2 DDD 4.5 Story Place on board before telling story

BG3 Stable Door 1 DDD 4.5 Story Place on board before telling story

> SB11 Samuel Hears God's Plans DDD 4.5 Story

SB19 Samuel, Saul and Servant Go to Worship Party DDD 4.5 Story

BG1 Kish's Farm pt 1 of 2 DDD 4.5 Story Place on board before telling story



SB15 Worship Gifts Offered DDD 4.5 Story

SB18 Donkeys at Home DDD 4.5 Story Place on board before telling story

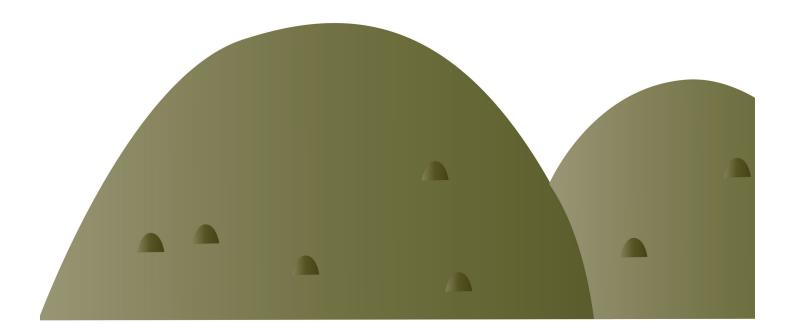





BG2 Fields and Hills DDD 4.5 Story Place on board before telling story

> SB10 Samuel DDD 4.5 Story


SB9 The LORD's Plans DDD 4.5 Story





BG5 Hills Pt 1 of 2 DDD 4.5 Story glue together, then laminate Place on board before telling story

BG10 Worship Place Pt 1 of 5 DDD 4.5 Story glue together, then laminate Place on board before telling story BG5 Hills Pt 2 of 2 DDD 4.5 Story glue together, then laminate Place on board before telling story






BG10 Worship Place Pt 2 of 5 DDD 4.5 Story glue together, then laminate Place on board before telling story

SB13 Samuel Prepares for Worship Party DDD 4.5 Story

SB18 Donkeys at Home


SB20 Saul and Servant Sleep DDD 4.5 Story






BG10 Worship Place Pt 3 of 5 DDD 4.5 Story glue together, then laminate Place on board before telling story


BG10 Worship Place Pt 4 of 5 DDD 4.5 Story glue together, then laminate Place on board before telling story

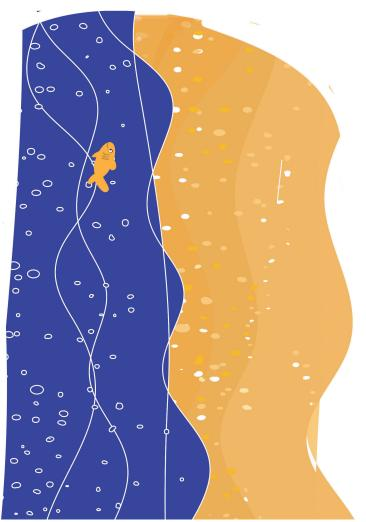


BG10 Worship Place Pt 5 of 5 DDD 4.5 Story glue together, then laminate Place on board before telling story

BG6 Valleys pt 1 of 2 DDD 4.5 Story glue together, then laminate Place on board before telling story








BG6 Valleys pt 2 of 2 DDD 4.5 Story glue together, then laminate Place on board before telling story

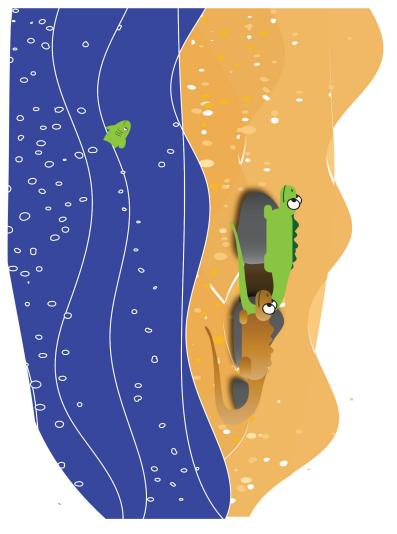
> DDD 4.5 Story SB1 Kish

BG7 Streams Pt 1 of 2 DDD 4.5 Story glue together, then laminate Place on board BEFORE telling story

SB2 Where are the Donkeys?










SB5 Saul and Servant on Hills DDD 4.5 Story

BG7 Streams Pt 2 of 2 DDD 4.5 Story glue together, then laminate Place on board BEFORE telling story

SB4 Saul and Servant DDD 4.5 Story

SB23 Saul Thinks about All that God Planned DDD 4.5 Story








SB21 Servant Walks Ahead DDD 4.5 Story

BG8 City Gates of Zuph pt 1 of 2 DDD 4.5 Story glue together, then laminate Place on board BEFORE telling story

> SB8 The LORD DDD 4.5 Story






SB7 Saul and Servant by Stream DDD 4.5 Story SB22 Samuel Anoints Saul DDD 4.5 Story

BG8 City Gates of Zuph pt 2 of 2 DDD 4.5 Story glue together, then laminate Place on board BEFORE telling story



BG9 Town of Zuph pt 1 of 2 DDD 4.5 Story glue together, then laminate Place on board BEFORE telling story





SB17 Samuel Meets Saul and Servant DDD 4.5 Story SB6 Saul and Servant in Valley DDD 4.5 Story


BG9 Town of Zuph pt 1 of 2 DDD 4.5 Story glue together, then laminate Place on board BEFORE telling story





SB12 Samuel Invites Guests DDD 4.5 Story

> SB14 Cooking Food DDD 4.5 Story



SB16 Guests and Food Ready pt 1 of 2 DDD 4.5 Story Glue together, then laminate