Go and Tell Bible Truth Concept Craft

God Is Our King

Craft Description

The children will make a crown out of a paper plate and decorate it.

Materials

Sturdy paper plate with rim, one per child Copy paper Markers, colored pencils, crayons Cotton balls, glitter glue, stick-on jewels, and/or buttons Glue

Preparations

- 1. Fold plate in half.
- 2. Mark and cut along lines as shown in the diagram on next page.
- 3. Unfold plate. Fold up points to crown.
- 4. Write words "God Is Our King" on the front brim of each crown.
- 5. Set out glue on paper plates (or glue sticks).

Introducing the Craft:

"Our Big Question is: "What is the gospel?" We've learned that "It's salvation through faith in Jesus Christ...God made us and we should obey Him!" That's something very good to know. But many people don't know that. So do you know what God wants us to do? He wants us to go and tell others this very important news. So today we are going to make something we can show and tell them, too. Here's what it looks like...(Hold up example of craft)

Directions

- 1. Show children your finished craft, reading the words to them.
- 2. Have children do any decorating with markers/crayons/colored pencils first.
- 3. Let them add the glue-related extra bits sticky jewels, cotton balls, glitter glue, etc on last. Let dry.
- 4. Make sure to write each child's name on their craft.

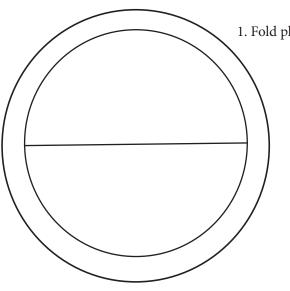
Discussion

This is an especially good time to re-read the key concepts and discuss them. See Deep Down Discussion Sheet for possible questions to talk about.

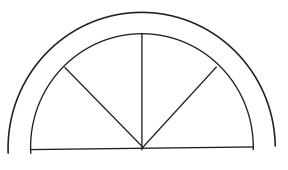
Craft Wrap-Up:

At the end of our time together today, you get to take home your Go and Tell crafts. And what are you going to do with them? Show and tell someone the important news you've learned today: "God made us and we should obey Him. He is our king!"

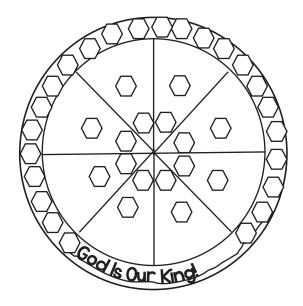
Appendix C: Crafts and Take Home Sheets, Unit 3, Bible Truth 1: Extra Crafts



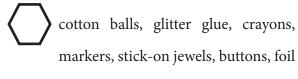
1. Fold plate in half



2. Make cuts as shown, making sure not to cut through the plate entirely, just to the rim.



3. Unfold plate. Fold up triangles to make points on crown. Decorate rim and crown points. Add words.



pieces, etc.

4. If you have kids with bigger heads, simply snip the back of crown through the rim.
Staple in place an extender band.

and worshipped the LORD. They trusted in Jesus as their Savior. The rest of the people laughed and kept worshipping their fake gods. Like the people of Athens, we have so much to worship the LORD for being and doing. He is the one, true God! He has made us and we should obey Him. He wants us to know Him and love Him. He has offers us save from our sins through Jesus, just like the people of Athens heard. Ask Him to help you turn away from your sins and trust in Jesus as your Savior! He loves to help us do this!

The Case of the God Who Was Different Jigsaw Puzzle Page

Acts 17:16-33

Make copies of picture and cut out into an appropriate number of pieces for your children. Or, you can print out color versions of this puzzle by downloading it from praisefactory.org.

What is the Gospel? It's Salvation through Faith in Jesus Christ! Paul told the people of Athens how they could know the LORD as their God, by turning away from worshipping their fake gods and trusting in Jesus as their Savior. We can know the LORD, too, when we turn away from our sins and trust in Jesus as our Savior.

