## Big Question 1, Bible Truth 3 Storyboard Background Pictures Key (BG)

Put these pictures in place on your storyboard BEFORE you tell your story.




## Big Question 1, Bible Truth 3 Storyboard Pictures Key (SB)

Store these pictures in numerical order in your HSK Bible Folder. Add these to your story as you tell it. Numbers correspond to placement order.

- SB1 People Who Wrote Down God's Words in the Bible
- SB2 God Loved the People of the World
- SB3 Jesus Gave His Life to Save God's People
- SB4 Special Closeness with God in Their Hearts Now
- SB5 Life with God in Heaven Forever
- SB6 For All Who Repent and Believe in Jesus
- SB7 Philip
- SB8 Philip Listening to Jesus Teach and Do Amazing Things
- SB9 Philip Seeing Jesus Die on Cross and After He Rose from the Dead
- SB10 Jesus Showing Philip and Other Disciples about God's Promises
- SB11The Gospel
- SB12 Disciples Staying in Jerusalem
- SB13 Disciples Going to Faraway Place1
- SB14 Disciples Going to Faraway Place 2
- SB15 Philip Goes Faraway to Samaria







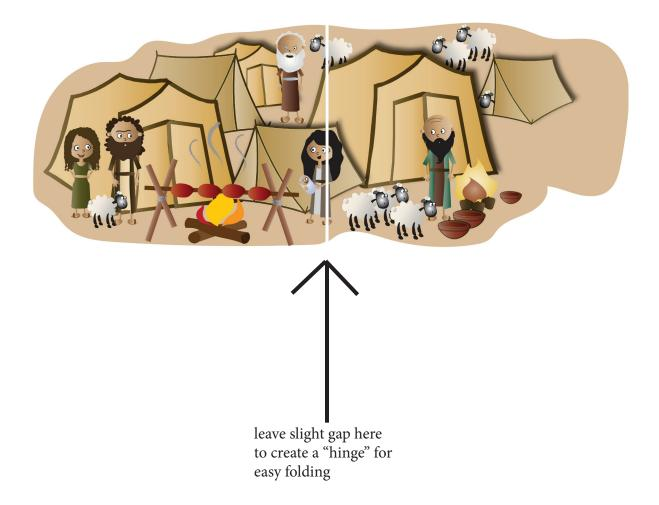
157

Picture Placement Guide

Unit 1, Bible Truth 3: The Case of the Word on Wheels Acts 8

## NOTE:

Some of the larger images are assembled from two or more pages. You can make these easier to fold by leaving a small gap in the lamination between the pieces. This allows you to fold the image along the gap.





BG12 Ethiopia, Africa DDD 1.3 Story Place on board BEFORE telling story




BG1 Heaven pt 1 of 2 DDD 1.3 Story glue together, then laminate Place on board BEFORE telling story

> BG1 Heaven pt 2 of 2 DDD 1.3 Story glue together, then laminate Place on board BEFORE telling story



BG2 Jerusale DDD 1.3 Story Place on board BEFORE telling story



BG6 Road pt 1 of 4 DDD 1.3 Story glue together, then laminate Place on board BEFORE telling story

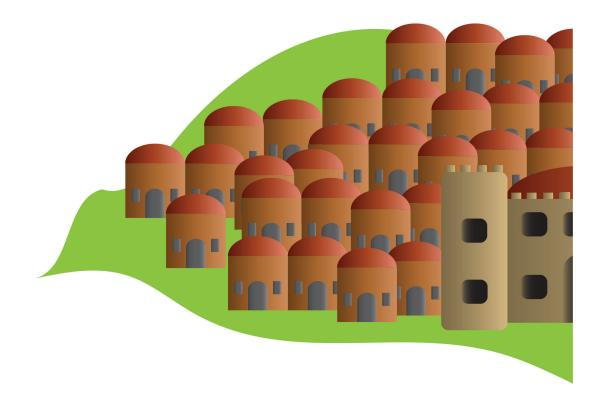
BG11 Gaza DDD 1.3 Story Place on board BEFORE telling story



BG6 Road pt 3 of 4 DDD 1.3 Story glue together, then laminate Place on board BEFORE telling story BG6 Road pt 4 of 4 DDD 1.3 Story glue together, then laminate Place on board BEFORE telling story

BG6 Road pt 2 of 4 DDD 1.3 Story glue together, then laminate Place on board BEFORE telling story





BG5 Samaria pt 1 of 2 DDD 1.3 Story glue together, then laminate Place on board BEFORE telling story

BG5 Samaria pt 2 of 2 DDD 1.3 Story glue together, then laminate Place on board BEFORE telling story





BG3 Other Place 1 DDD 1.3 Story Place on board BEFORE telling story

BG4 Other Place 2 DDD 1.3 Story Place on board BEFORE telling story





5B4 Enjoying Special Closeness with God Now DDD 1.3 Story

SB12 Disciples Staying in Jerusalem DDD 1.3 Story

SB14 Disciples Going to Faraway Place 2 DDD 1.3 Story SB13 Disciples Going to Faraway Place 1 DDD 1.3 Story







SB1 God's People Writing Down God's Word DDD 1.3 Story

SB2 God Loved the People of the World DDD 1.3 Story

> SB9 Philip Seeing Jesus Die on Cross and After He Rose from the Dead DDD 1.3 Story





SB11 The Gospel DDD 1.3 Story

> SB3 Jesus Gave His Life to Save God's People DDD 1.3 Story

> > SB5 Life with God in Heaven Forever


DDD 1.3 Story





SB10 Jesus Showed the Disciples How God's Promises Were about Him DDD 1.3 Story

> SB22 The Important Man and Philip Going Down the Road DDD 1.3 Story





SB8 Philip Listening to Jesus Teach and Do Amazing Things DDD 1.3 Story

> SB7 Philip DDD 1.3 Story





BDD 1.3 Story DDD 1.3 Story

BDD 1.3 Story DDD 1.3 Story

> BG10 Water DDD 1.3 Story

SB24 Telling Others in Ethiopia about Jesus DDD 1.3 Story

> BG8 Lizards on Rocks DDD 1.3 Story


SB23 Philip Baptizing the African Man DDD 1.3 Story

SB21 Holy Spirit DDD 1.3 Story

SB15 Philip Goes Faraway to Samaria DDD 1.3 Story

DDD 1.3 Story BG7 Scruffy Bushes





SB20 Philip in Chariot Telling about Jesus and God's Promises DDD 1.3 Story

SB16 Angel DDD 1.3 Story BG9 Hills DDD 1.3 Story

SB6 For All Who Repent and Believe in Jesus DDD 1.3 Story