

# **About the Deep Down Detectives Visual Aids**

storyboard as you tell the story.

#### How Are They Used?



The Deep Down Detectives Visual Aids book is a companion resource to be used alongside the Deep Down Detectives Core Curriculum book for each unit. These colorful pictures are used in presenting the key concepts; telling the Bible stories; and, in playing the Bible Story Review games.

#### What Do They Include?

#### There are five, different resources included in this book:



Bible verse, and the Listening Assignments to use with the 3 lessons for each Bible Truth. **2. The Storyboard Picture Key**-a who's who of the pictures in thumbnail size. Some pictures are labelled "BG." These are your background pictures that you put on the storyboard before telling the story. The rest of the pictures are labelled "SB." These are pictures you put up on the

1. Key Concept Visual Aids-- colorful signs of the Big Question and Answer, the Bible Truth, the



**3. Storyboard Suggested Picture Placement** page--where to place the pictures on your storyboard.

**4. The pictures, themselves.** Notice that each picture is identified and numbered on the back for easy reference. The numbers corrrespond to the numbers in the Picture Placement Key and in the actually story script (found in the Core Curriculum book.)

**5. Directions** for making the Deep Down Detectives "Bible" Folder and the **back/front images** to paste in place when making it. (Larger back/front images are found online with the curriculum.) **Directions** for how to make a homemade flannelgraph storyboard and sturdy storyboard pictures are found in **Appendix E in the Core Curriculum book.** 

#### Ready, Set, Rip It Out!



This book is meant to be ripped up and made into your visual aids. The key concept signs can be cut out and laminated or slipped into sheet protectors. Cut out around the storyboard images and ideally, laminate these. Some of the biggest pictures actually need to be stuck together, before laminating.

#### Store It!



Deep Down Detectives is a curriculum that can be used over and over. Store your visual aids and storyboard pictures after using them and they will serve you for many years. We store ours in manilla envelopes and then put them (along with all the rest of the curriculum) in magazine files, labelled by Bible Truth. If you have multiple classes using the curriculum, store each set of resources in separate manilla envelopes. This will make prep much simpler, second time around.

#### **Replacement Storyboard Pictures**



You can always purchase this book again or simply go online and print out any pictures that go missing.

#### **Two Sizes of Storyboard Pictures**



There are two sizes of storyboard pictures to choose from: the standard, large format pictures; or, the smaller format pictures. The larger pictures are best for a big classroom and a storyboard that is at least 36" x 48." (We actually make a whole section of a wall into a felt storyboard!) The small format pictures are created to fit smaller storyboards--in the 24" x 36" to 36" by 48" range. They are most useful in the smaller class or for use at home.

#### The Case of the New King

Matthew 2

take out

P.1

Place

story in

DDD Bible

**Story-telling Tips** Ahead of time:

1. Read the Bible verses and story. Pray!

2. Choose story action cues and/or prepare storyboard figures, if using. (Included in Visual Aids books)

3. Practice telling story with the storyboard pictures, timing your presentation. Shorten, if necessary.

During your presentation:

1. Maintain as much eye contact as possible as you tell the story.

2. Put up storyboard figures/add story action cues as you tell the story. Allow the children to help you put them on the board, if desired.

3. Include the children in your story with a few questions about what they think will happen or words/concepts that might be new to them.

## INTRODUCTION/ LISTENING ASSIGNMENTS

**"Our story is called: The Case of the New King. Here is your listening assignment... "** Read from Detective Dan's Listening Assignment signs, but questions are summarized below:

#### Detective Dan's Lesson #1 Listening Assignment:

I need to know:

1. Who was the new king and who was looking for him?

## 2. How did they find him?

## Detective Dan's Lesson #2 Listening Assignment:

#### Our Bible Verse is Isaiah 46:9-11, ESV:

"I am God, and there is no other; I am God, and there is none like me, declaring the end from the beginning and from ancient times things not yet done, saying, 'My counsel shall stand, and I will accomplish all my purpose...I have spoken, and I will bring it to pass; I have purposed, and I will do it."

I need to know:

# Where did God plan for the new king to be born? What did God plan for the new king to do?

## Detective Dan's Lesson #3 Listening Assignment:

I found six clues, but two of them are **NOT** in the story. They are: a little house; a bird; a cross; gold; a teacher; and a palm tree. Hold up each of them for the children to see as you identify them.

I need to know:

## 1. Which four belong in the story and which two don't?

2. Who worshipped the new king?

## Read the assignment questions, THEN SAY,

"Ok, Deep Down Detectives! Put on your best listening ears and see if you can hear the answers to Detective Dan's questions. When I finish telling the story, we will see if we can answer all the questions."

Read the Bible Truth story, answer questions, present the gospel and lead in prayer. Listening Assignments answers; the gospel; and, an ACTS prayer are included with the story text at the end.

#### **The Case of the New King** *Matthew 2*

**Story with lines separating paragraphs (text in bold,** optional interaction cues in italics) Numbers correspond to storyboard pictures and placement upon the storyboard. Always feel free to use less pictures, if it's best for your kids. Simply black out the numbers next to pictures you do not plan to use. All pictures are found in the Visual Aids book. Put BG (background) pictures on storyboard ahead of time. SB pictures (listed below in story text) are added to board as you tell the story. These numbers are also found on the back of each picture.

Tip: Stack pictures in numerical before telling story for easy use. Use sticky-back velcro to attach pictures to storyboard felt. Use sticky-tac putty to stick a picture on top of another picture.

(SB1)"Have you heard the exciting news? Have you seen who has come to town?" the people of Jerusalem asked each other. (SB2)"Magi! Important men from a faraway land are here! And they're asking the most amazing question: 'Where is your new king? We saw (SB3) a bright, new star in the sky. It tells us that he's been born and must be very great. Take us to him so we can worship him,' they say! Can you imagine that! A great, new king of the Jews has been born! Where is he? What could this mean!?" everyone in Jerusalem wondered.

#### Who do you think this new king is? Do you know his name? It's Jesus!

Now it made perfect sense for the Magi to come to Jerusalem. This was where the kings of the Jews had been born and had lived for years and years and years! And there most certainly was a (SB4) king living there right now, up in his magnificent palace. His name was King Herod the Great.

Why was Herod called "the Great?" Well, he certainly lived a great, rich life in his great, rich palace. He even did some great things. So, yes, perhaps in a way he was a great king.

But Herod was not THE great king of the Jews... the one the Magi were trying to find. For you see, King Herod only ruled as king OVER the Jews. He was not the real king of the Jews. He was really just an enemy who had been put in place to rule over the Jews as king. And oh, how Herod loved having big, kingly power to rule over them however he wanted!

#### What is something that you might enjoy about being king, if you were one?

So, when Herod (SB5) heard the news about the important Magi coming to worship the new, baby king of the Jews, he was not happy at all! Not one...little...bit! He was UPSET...and very worried!

"What if there really isa new king?" thought Herod. "What if he really is great...greater than ME? What if he is the Christ, the great King the Jews believe God will send one day to save them?" he worried. "This new king might get rid of me and take away my magnificent palace! Then HE would be king of the Jews. I cannot let that happen! I want to be king. (SB6) I must get rid of this baby," thought the king. "I must find out more and make a plan! There will be no new king! I will see to that!" Herod decided.

Do you think it would be hard to stop being a king and let someone else be king instead?

But if King Herod was to get rid of this new king, he would first have to find him first. But how? HE didn't know where the child was. The PEOPLE didn't know where he was. Not even the Magi and their star knew where he was. How could this baby ever be found?!!

Where do you think he should look?

Story with lines separating paragraphs (text in bold, optional interaction cues in italics)

There was just one place to look. (SB7) In a book. A very old, very special book. God's Book. What was it called? The Bible! Long ago, God had godly men write down many of His plans for this world, including His promise to send the Christ, the great Savior King. Perhaps God had told where this king would be born in God's Word, the Bible, Herod hoped.

"(SB8) Get the teachers of God's Word and bring them to me!" Herod demanded. "I must speak to them at once."

So Herod gathered together all the teachers of God's Word. "Where is the Christ, God's great Savior King, supposed to be born?" he asked them.

Do you know where the Christ, God's great Savior King was to be born? In Bethlehem!

The teachers knew just where to look. They knew God's promises well. They had been waiting and waiting for this special Savior King to come. "Bethlehem. That's where the Savior King is to be born," they replied. "That's what God promised in His Word many years ago," the teachers told Herod.

"Ah, ha! Bethlehem! That's not far from here at all! I will find this child and get rid of him before he grows up and get rid of ME!" King Herod thought. "But I must be sneaky about this. I'll use these Magi to help me without even knowing it," he decided.

Herod called for (SB9) the Magi and said, "Go to Bethlehem and search carefully for the young child. When you find him, come back and report to me. I want to go worship him, too," he lied. What a terrible, tricky plan Herod had made! How he hoped it would work!

The Magi obeyed Herod. (SB10) They set out across the hills of Judah for the village of Bethlehem. What would they find? Would the promise God made through so many years ago really come true? Could God's Word really be trusted?

What do you think? Would God's Word be true?

The beautiful star of the king, itself, seemed to sparkle out a big, bright, beautiful "yes" from the night sky! (Move SB3) The star went before the Magi all the way to Bethlehem and shone down upon a little house. (SB11) Who would they find there? Was this really the home of THE great king? Could it be? The door opened and who did they see...

Can you guess?

They saw (SB12) Mary, Joseph and little Jesus. God's Word had been true! It could be trusted! Here was the great king!

The (SB13) Magi fell down on their knees and worshipped Jesus. They gave him their expensive gifts of gold, frankincense and myrrh. How happy they were to have found the special Savior King at last!

Story with lines separating paragraphs (text in bold, optional interaction cues in italics)

But what about King Herod and his evil plans? Would he really get rid of the Christ, the Savior King? No, he would not! No, he COULD not! Herod could make all the plans he wanted; but, he was just a man. God's Word was filled with God's plans for Jesus, the Savior King, and it would always prove true! God warned the Magi and they never went back to King Herod in Jerusalem. They went back home another way.

God sent an angel to warn Jesus, Mary and Joseph in a dream, too. They left Bethlehem before Herod could find them. Herod's plans failed. God's plans came true. They always will! God always wins!

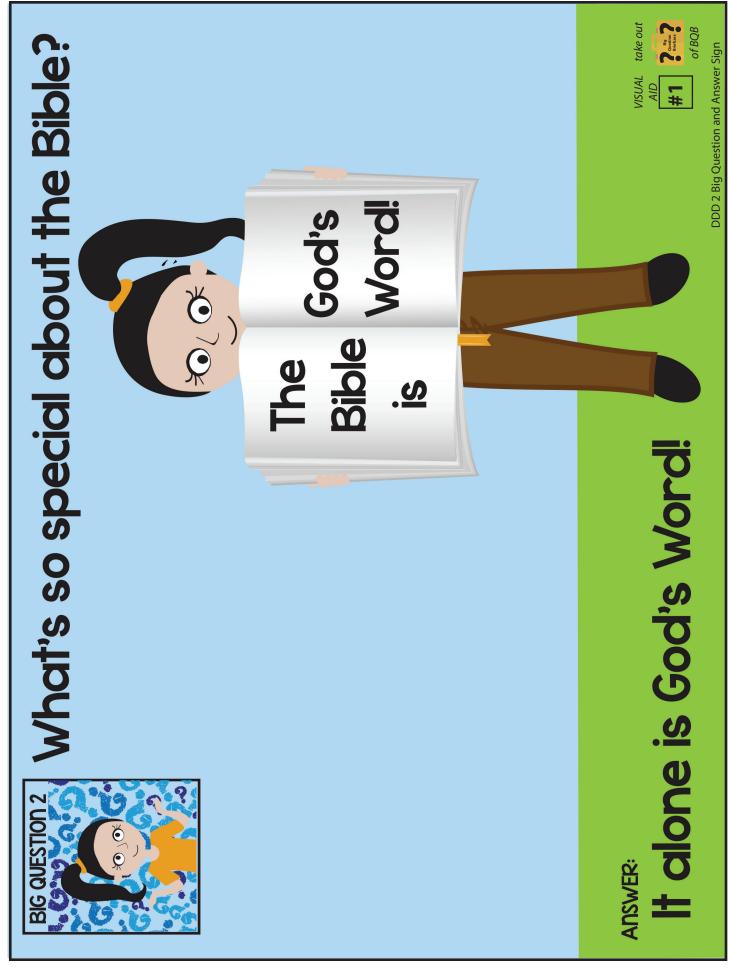
Just as God had planned, Jesus (SB16) would grow up to be a man. He would show everyone what God is like. He would teach them about God. He would show (SB17) God's great power in the wonderful things He did. Jesus would live a perfect life; and then, He would do the most amazing thing of all. He would choose to give it up as the perfect payment for the sins of God's people, as He suffered and died on the cross. On the third day, He would rise from the dead in victory and go back to heaven to rule. All, just exactly as God promised in His Word.

And that's the way it always will be with all of God's plans, written down in the Bible. They will always come true, just as God tells us they will. You can always count on that!


Let's cheer for God and His Word, the Bible! His plans always come true!

Bible Story for Big Question 2, Bible Truth	2 use with all THREE lessons P
Cracking the Case: (story wrap-up for Listening Assignments) It's time to see how we did with our Listening Assignment. Detective Dan's Lesson #1 Listening Assignment: I need to know: 1. Who was the new king and who was looking for him? Jesus was the new king. The magi (and King Herod) were looking for him. 2. How did they find him? The Bible, God's Word, told	<ul> <li>Detective Dan's Lesson #3 Listening Assignment:</li> <li>I found six clues, but two of them are NOT in the story.</li> <li>They are: a little house; a bird; a cross; gold; a teacher and a palm tree.</li> <li>Hold up each of them for the children to see as you identify them.</li> <li>I need to know:</li> <li>1. Which four belong in the story and which two don't? The little house, the cross, the gold and the teacher belong in the story. The bird and the palm tree do not.</li> </ul>
them where He would be born.	<b>2. Who worshipped the new king?</b> The magi worshipped Jesus, the new king.
For You and Me:	The magi worshipped sesas, the new king.
The magi found God's Word to be true. It told them of God's plans to send a Savior and it told them where He would be found. But the most wonderful of God's plans written down in the Bible was what God had planned for that Savior to do. This Savior Jesus would choose to suffer and die on the cross to save all who turn from their sins and trust in Him as their Savior. That's a plan that God wants you and me to be a part of. Ask Him to help you do this. He loves answer this prayer!	<b>For You and Me:</b> The magi worshipped Jesus when he was just a litt child. They only saw a little part of God's great, big pla for Jesus. We know so much more of God's plan ar have so much more to worship Him for. We know th Jesus would give up His life as the perfect payment for the sins of God's people. He would be their Savior. H can be our Savior, too, if we turn away from our sins ar trust in Jesus as our Savior.
Detective Dan's Lesson #2 Listening Assignment:	The Gospel (story wrap-up if NOT using Listening Assignment
Our Bible Verse is Isaiah 46:9-11: "I am God, and there is no other; I am God, and there is none like me, declaring the end from the beginning and from ancient times things not yet done, saying, 'My counsel shall stand, and I will accomplish all my purposeI have spoken, and I will bring it to pass; I have purposed, and I will do it." I need to know: 1. Where did God plan for the new king to be born? Bethlehem. 2. What did God plan for the new king to do? He planned for the new king to save God's people from	Our Bible Truth is: What's So Special about the Bible? It Alone Is God's Word it tells us about God and His plans! How good it is that God's plans always come true! Ho good it is that no one can stop them! God promised u in His Word, the Bible, that He would send a Savior Kin to save us and He did! Because of Jesus, we can hav our sins forgiven and become some of God's peopl Ask God to help you to turn away from your sins an trust in Jesus as your Savior. He loves to answer the prayers.
their sins. <b>For You and Me:</b> From before the beginning, God planned to send Jesus to save His people from their sins. And nothing would ever get in the way of that plan! God's wonderful plan can be for us, too. How? When we turn away from our sins and trust in Jesus as our Savior. Ask Him to help you do this. He loves answer this prayer!	Close in prayer.

Bi	ble Story for Big Question 2, Bible Truth 2	use with all THREE lessons	P.6
Clo	osing ACTS Prayer		
A	We praise you, God for being so good and perfect. We praise You for making good and perfect plans.		
c	God, You've told us that Your plans are good and perfect, but sometimes we don't trust You. Please forgive us.		
т	Thank You for sharing some of Your good and perfect plans with us. Thank You for making sure that all Your plans happen. Thank You for planning to save people through Jesus.		
S	Work deep inside our hearts. Help us to turn away from our sins and trust in Jesus as our Savior that we might be Your special people, too. Help us to trust Your good and perfect plans, even when we don't understand them completely.		



Let's sing our Big Question Song:" Big Q & A 2 Song DDNVSongs 2, track 12 It alone is God's Word! It alone is God's Word! It's always true, It can make you wise, It can work pow'rf'ly in your life. It alone is God's Word! It alone is God's Word! It alone is God's Word!		<b>Meaning:</b> There are millions of books in the world, but none is like the Bible. it alone is God's perfect Word! God made sure it was written down just right. It tells us everything we need to know God and to live for Him. It is powerful to do every- thing God wants it to do. Everything else in this world may come and go, but God's Word will last forever. It will always proves true.	What's So Special about the Bible? and the Answer is: It Alone Is God's Word!	The Big Question we are investigating today is Big Question Number 2:	<b>The Big Question</b> Hold up the Big Question sign for all the children to see, and say:
	DDD 2. Big Question PictureBack	always true, an make you wise, an work pow'rf'ly in your life. Ione is God's Word! Ione is God's Word!	What's so special about the Bible? It alone is God's Word! It alone is God's Word!	DDD NIV Songs 2, track 12 (adapted version of "Three, Blind Mice")	Let's sing our Big Question Song:" Big Q & A 2 Song



DDD 2 Unit All Bible TruthsBack	
	Choose a child to open the briefcase, take out the Bible Truth Clue and hand it to you.
	"Ok, we've learned one way the Bible is so special. It's this one: God made sure it was written down just right (Point to pictures as you identify each Bible Truth.) Now let's look at our Bible Truth Clue and see if we can figure out which of these four truths we will be learning about today. Who would like to get it out of the Big Question Briefcase for me?"
	After everyone has had a good look, say
	Choose a child to get it out and hand it to you. Then hold it up and show them the pictures of the four truths they will be learning.
	Let's look at our Bible Truth Clue and figure out which of these four truths we will be learning about today. Who would like to get it out of the Big Question Briefcase for me?"
	"Knowing that the Bible alone is God's Word is a good beginning, but there's so more to learn. So it's time for us to dig down even deeper for more answers to our Big Question about God. We're going to be learning <b>FOUR</b> Bible truths that all tell us more about what makes the Bible so special.

CAN YOU GUESS BIBLE TRUTH 2?

# What's So Special about the Bible?

# It Alone Is God's Word...

# It tells us about God and His <u>????</u>!

HINT: All the things God will do, but hasn't done yet. It rhymes with "man."

Visual


Aid

#3

take out

Question Briefcase

of BQB



# Revealing the Bible Truth We Are Learning

Hold up the front side for the children to see. Cover up the answer, written along the bottom, and say:

# "What's So Special about the Bible? It Alone Is God's Word... It tells us about God and His ???? !

We are missing one word. Here's the hint to what the missing word is. It says: "All the things God will do, but hasn't done yet. It starts with a "p" and it rhymes with the word "man"?"

Can you guess? It's a "plan"!

So the Bible Truth we are learning today is: (uncover answer from bottom of sign, show it to them and say:)

# "What's So Special about the Bible? It Alone Is God's Word... It tells us about God and His <u>PLANS !</u>

And here what this Bible Truth means:


(read the meaning off of the back of the sign, say:)

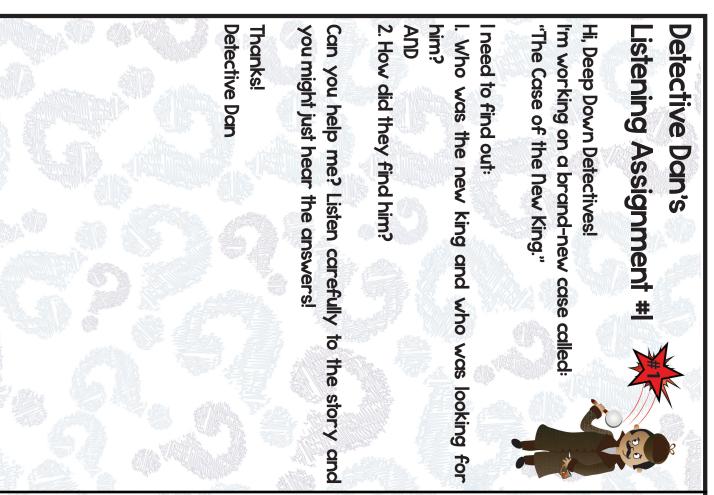
Do you know what a plan is? It's thinking about WHAT you want to do before you do it. We make plans most every day. Sometimes our plans work out. Sometimes they don't. That's because our plans are only hopes and guesses.

God makes plans, too, but His plans are different. They always happen. They always work out just like He wants them to. They are all good and perfect, just like He is. Some of God's plans are secrets, but some He has shared with us. Can you guess where they are written down? In the Bible! There in His Word, we can read of wonderful God's plan to love and save people through His Son, Jesus. He would make them His special people. Every day of their lives He planned out to be for their good and His glory—to show how good and great He is. And one day, they will go to live with Him forever, just as He planned. God shares His wonderful plans with us because He wants us to turn to Him and be His special people, too.

and from ancient times things not yet done, I have spoken, and I will bring it to pass; declaring the end from the beginning and I will accomplish all my purpose... am God, and there is none like me, I have purposed, and I will do it." "I am God, and there is no other; saying, 'My counsel shall stand, Isaiah 46:9-11

"Now it's time to do a bit more deep down investigating. Let's read what Detective Dan wants us to help him figure out. Would someone like to get it out for me?" IDD 2.2 Bible Verse Picture-Back	"We've said our Bible verse, now let's sing it!"
	<ul> <li>What does that mean?</li> <li>People worship many things, but only the LORD is the one, true God.</li> <li>There is no one like Him! Everything God plans to happen, will happen. Everything God tells us will happen, will happen.</li> <li>Where has God written down many of His plans? In the same book where He has written down the other words He has spoken: in the Bible! It alone is God's Word. God helped godly people write it down just right. We can trust its every word!</li> </ul>
I am God, and there is no other; I am God, and there's none like me, Declaring the end from the beginning, From ancient times, things not yet done.	<b>Isaiah 46:9-11</b> "I am God, and there is no other; I am God, and there is none like me, declaring the end from the beginning and from ancient times things not yet done, saying, 'My counsel shall stand, and I will accomplish all my purposeI have spoken, and I will bring it to pass; I have purposed, and I will do it."
I Am God and There Is No Other: Isaiah 46:9,11 DDD NIV Songs 2, track 21	Remove the Bible Verse Picture from the "Bible" folder and hold it up for all the children to see, then say: Isaiah 46:9-11 tells us:
"We've said our Bible verse, now let's sing it!"	Bible Truth 2 Bible Verse





**Then say.** "Ok, Deep Down Detectives! Put on your best listening ears and see if you can hear the answers to Detective Dan's questions. When I finish telling the story, we will see if we can answer all of his questions."

Read the Bible Truth story, putting up the storyboard pictures as you tell it. At the end of the story, repeat the questions and lead the children in answering them. Present the gospel and close in prayer.

\*Answers to assignment questions, the gospel and ACTS prayer are also included at the end of the story text.\*

# Answers: 1. Who v


Who was the new king and who was looking for him?
 Jesus was the new king. The magi (and King Herod) were looking for him.
 How did they find him? The Bible, God's Word, told them where He would be born.

# For You and Me:

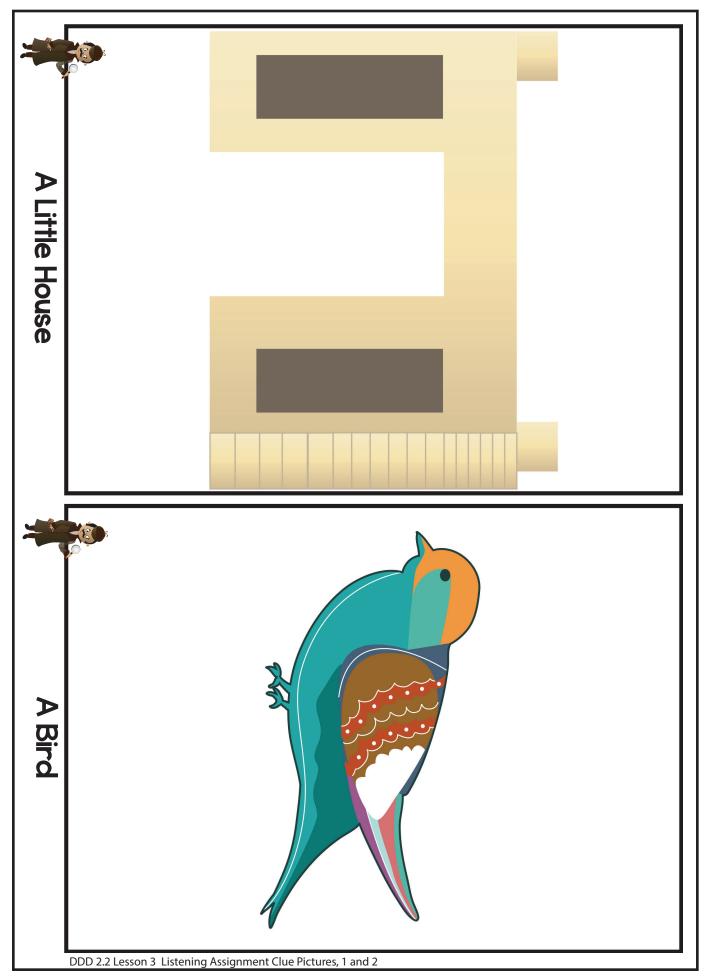
The magi found God's Word to be true. It told them of God's plans to send a Savior and it told them where He would be found. But the most wonderful of God's plans written down in the Bible was what God had planned for that Savior to do. This Savior-- Jesus-- would choose to suffer and die on the cross to save all who turn from their sins and trust in Him as their Savior. That's a plan that God wants you and me to be a part of. Ask Him to help you do this. He loves answer this prayer!



Thanks for your help!	Can you help me? Listen carefully to the story and you might just hear the answers!	I need to find out:For You and Me:I. Where did God plan for the new king to be born?From before the begANDANDfrom their sins. And wonderful plan can and trust in Jesus as this prayer!	and from ancient times things not yet done, saying, 'My counsel shall stand, and I will accomplish all my purposeI have spoken, and I will bring it to pass; I have purposed, and I will do it."	"I am God, and there ther; I am God, and there have spoken, and	Hi, Deep Down Detectives!       *Answers to assignment         I'm still working on the case called:       of the story text.*         "The Case of the New King."       Answers:	Detective Dan's Listening Assignment #2 Content of the story, we have the story, we have the story, repert of the
		<b>For You and Me:</b> From before the beginning, God planned to send Jesus to save His people from their sins. And nothing would ever get in the way of that plan! God's wonderful plan can be for us, too. How? When we turn away from our sins and trust in Jesus as our Savior. Ask Him to help you do this. He loves answer this prayer!	I need to know: 1. Where did God plan for the new king to be born? Bethlehem. 2. What did God plan for the new king to do? He planned for the new king to save God's people from their sins.	"I am God, and there is no other; I am God, and there is none like me, declaring the end from the beginning and from ancient times things not yet done, saying, 'My counsel shall stand, and I will accomplish all my purposeI have spoken, and I will bring it to pass; I have purposed, and I will do it."	*Answers to assignment questions, the gospel and ACTS prayer are also included at the end of the story text.* Answers:	<b>Then say.</b> "Ok, Deep Down Detectives! Put on your best listening ears and see if you can hear the answers to Detective Dan's questions. When I finish telling the story, we will see if we can answer all of his questions." <i>Read the Bible Truth story, putting up the storyboard pictures as you tell it. At the</i> <i>end of the story, repeat the questions and lead the children in answering them.</i> <i>Present the gospel and close in prayer.</i>



	Thanks! Detective Dan	Can you help me? Listen carefully to the story and you might just hear the answers!	I need to know: I. Which four belong in the story and which two don't? 2. Who worshipped the new king?	Hold up each of the six pictures for the children to see as you identify them. Better yet, put them up on your flannelgraph board, off to one side.	I found SIX clues, but Tw0 of them are N0T in the story. They are: a little house; a bird; a cross; gold; a teacher; and a palm tree.	Hi, Deep Down Detectives! I'm still working on the case called: "The Case of the New King."	Detective Dan's Listening Assignment #3
DDD 2.2 Lesson 3 Listening Assignment		too, If we turn away from our sins and trust in Jesus as our Savior.		2. Who worshipped the new king? The magi worshipped Jesus, the new king.	Answers: <b>1. Which four belong in the story and which two don't?</b> The little house, the cross, the gold and the teacher belong in the story. The bird and the palm tree do not.	Read the Bible Truth story, putting up the storyboard pictures as you tell it. At the end of the story, repeat the questions and lead the children in answering them. Present the gospel and close in prayer. *Answers to assignment questions, the gospel and ACTS prayer are also included at the end of the story text.*	<b>Then say.</b> "Ok, Deep Down Detectives! Put on your best listening ears and see if you can hear the answers to Detective Dan's questions. When I finish telling the story, we will see if we can answer all of his questions."



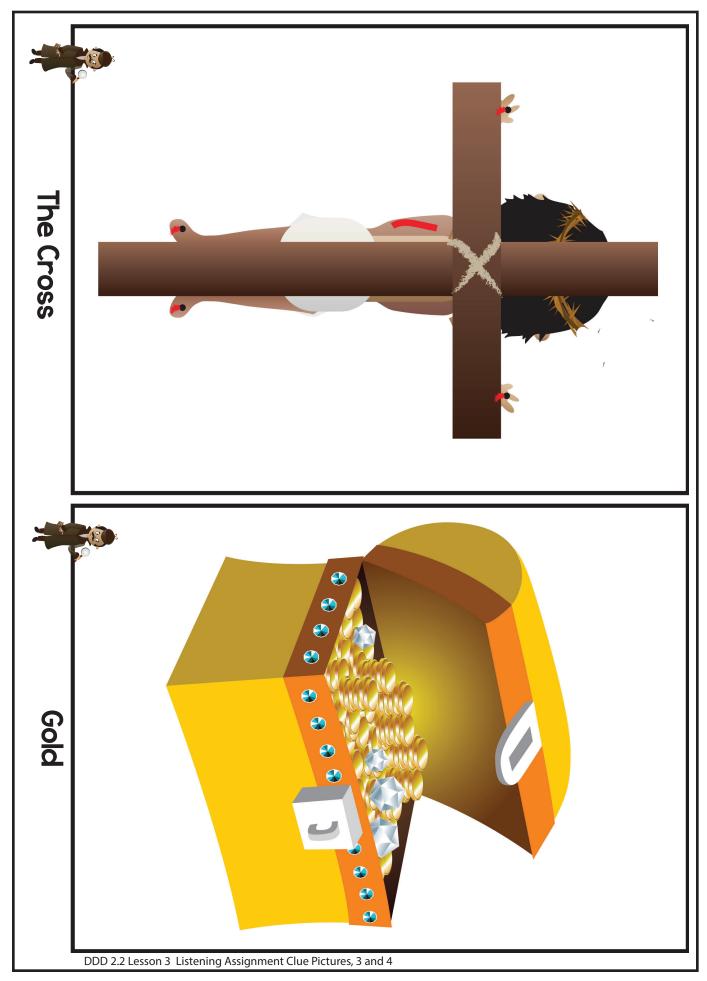




DDD 2.2 Lesson 3 Listening Assignment Clue Picture 2 for kids



DDD 2.2 Lesson 3 Listening Assignment Clue Picture1 for kids






DDD 2.2 Lesson 3 Listening Assignment Clue Picture 4 for kids



DDD 2.2 Lesson 3 Listening Assignment Clue Picture3 for kids







DDD 2.2 Lesson 3 Listening Assignment Clue Picture 6 for kids



DDD 2.2 Lesson 3 Listening Assignment Clue Picture 5 for kids